UNITED STATES SECURITIES AND EXCHANGE COMMISSION

Washington, D.C. 20549

SCHEDULE 14A

Proxy Statement Pursuant to Section 14(a) of the Securities Exchange Act of 1934 (Amendment No.)

Filed by the Registrant 🛛

Filed by a Party other than the Registrant \Box

Check the appropriate box:

- □ Preliminary Proxy Statement
- □ Confidential, for Use of the Commission Only (as permitted by Rule 14a-6(e)(2))
- ☑ Definitive Proxy Statement
- Definitive Additional Materials
- □ Soliciting Material Pursuant to §240.14a-12

FORUM ENERGY TECHNOLOGIES, INC.

(Name of Registrant as Specified In Its Charter)

(Name of Person(s) Filing Proxy Statement, if other than the Registrant)

Payment of Filing Fee (Check the appropriate box):

- ☑ No fee required.
- Fee computed on table below per Exchange Act Rules 14a-6(i)(1) and 0-11.
 - (1) Title of each class of securities to which transaction applies:
 - (2) Aggregate number of securities to which transaction applies:
 - (3) Per unit price or other underlying value of transaction computed pursuant to Exchange Act Rule 0-11 (set forth the amount on which the filing fee is calculated and state how it was determined):
 - (4) Proposed maximum aggregate value of transaction:

(5) Total fee paid:

□ Fee paid previously with preliminary materials.

- Check box if any part of the fee is offset as provided by Exchange Act Rule 0-11(a)(2) and identify the filing for which the offsetting fee was paid previously. Identify the previous filing by registration statement number, or the Form or Schedule and the date of its filing.
 - (1) Amount Previously Paid:

(2) Form, Schedule or Registration Statement No.:

(3) Filing Party:

(4) Date Filed:



April 2, 2015

To Our Stockholders:

On behalf of your board of directors and management, we are pleased to invite you to attend the annual meeting of stockholders of Forum Energy Technologies, Inc., which will be held at 8:00 a.m., Central Daylight Time, on May 15, 2015, at our offices at 920 Memorial City Way, Suite 1000, Houston, Texas 77024.

At this meeting, we will ask you to: (i) elect four directors to serve three-year terms; (ii) approve, on an advisory basis, our executive compensation, or "say-on-pay"; and (iii) ratify the appointment of PricewaterhouseCoopers LLP as our independent registered public accounting firm for 2015.

Registration will begin at 7:30 a.m. Please note that space limitations make it necessary to limit attendance at the meeting to stockholders, though each stockholder may be accompanied by one guest. Please bring photo identification, such as a driver's license or passport, and if you hold your shares in brokerage accounts, a copy of a brokerage statement reflecting stock ownership as of the record date. Please keep in mind that cameras, recording devices and other electronic devices are not permitted at the meeting.

Whether or not you plan to attend the annual meeting, please sign, date and return the proxy card in the accompanying envelope. Your vote is important no matter how many shares you own. If you do attend the meeting and desire to vote in person, you may do so even though you have previously submitted your proxy.

Also provided with the proxy statement is Forum Energy Technologies' 2014 Annual Report on Form 10-K, which we are distributing to our stockholders in lieu of a separate "glossy" annual report to reduce expenses.

Thank you for your continued support of and interest in Forum Energy Technologies.

Sincerely,

C. C. fait

C. Christopher Gaut Chairman of the Board and Chief Executive Officer



FORUM ENERGY TECHNOLOGIES, INC.

NOTICE OF 2015 ANNUAL MEETING OF STOCKHOLDERS To Be Held on May 15, 2015

The annual meeting of stockholders of Forum Energy Technologies, Inc. will be held at 8:00 a.m., Central Daylight Time, on May 15, 2015, at our offices at 920 Memorial City Way, Suite 1000, Houston, Texas 77024, for the following purposes:

Proposal 1. To elect the four persons named in this proxy statement to serve as directors for terms of three years.

Proposal 2. To approve, on a non-binding, advisory basis, the compensation of our named executive officers.

Proposal 3. To ratify the appointment of PricewaterhouseCoopers LLP as our independent registered public accounting firm for 2015.

Attached to this notice is a proxy statement setting forth information with respect to the above items and certain other information.

The board of directors recommends that you vote as follows:

Proposal 1: "FOR ALL";

Proposal 2: "FOR"; and

Proposal 3: "FOR".

The board of directors has established March 23, 2015 as the record date for the determination of stockholders entitled to notice of and to vote at the annual meeting. For a period of 10 days prior to the annual meeting, a complete list of stockholders of record entitled to vote at the annual meeting will be available at our executive offices for inspection by stockholders during ordinary business hours for proper purposes.

We are utilizing the Securities and Exchange Commission rules that allow issuers to furnish proxy materials to their stockholders over the Internet. We believe these rules allow us to provide our stockholders with the information they need, while lowering the costs of delivery. On or about the date hereof, we are mailing to our stockholders a Notice of Internet Availability of Proxy Materials containing instructions on how to access our 2015 proxy statement and our annual report on Form 10-K for the year ended December 31, 2014. The notice provides instructions on how you can request a paper copy of these documents if you desire. Stockholders, whether or not they expect to be present at the meeting, are urged to vote their shares as promptly as possible by following the instructions in the Notice of Internet Availability of Proxy Materials. Any person giving a proxy has the power to revoke it at any time, and stockholders who are present at the meeting may withdraw their proxies and vote in person.

By order of the Board of Directors

luk

James L. McCulloch Secretary

April 2, 2015 920 Memorial City Way, Suite 1000 Houston, Texas 77024

TABLE OF CONTENTS

| QUORUM, VOTE REQUIRED AND REVOCATION OF PROXIES | 1 |
|------------------------------------------------------------------------------|----|
| COST AND METHOD OF PROXY SOLICITATION | 2 |
| OUR DIRECTORS | 3 |
| SECURITY OWNERSHIP | 7 |
| ELECTION OF DIRECTORS | 9 |
| CORPORATE GOVERNANCE | 10 |
| CONFLICTS OF INTEREST AND RELATED PERSON TRANSACTIONS | 15 |
| SECTION 16(A) BENEFICIAL OWNERSHIP REPORTING COMPLIANCE | 17 |
| COMPENSATION DISCUSSION AND ANALYSIS | 18 |
| NOMINATING, GOVERNANCE & COMPENSATION COMMITTEE REPORT | 36 |
| EXECUTIVE COMPENSATION | 37 |
| DIRECTOR COMPENSATION | 46 |
| EQUITY COMPENSATION PLAN INFORMATION | 47 |
| ADVISORY RESOLUTION TO APPROVE EXECUTIVE COMPENSATION | 48 |
| AUDIT COMMITTEE REPORT | 49 |
| RATIFICATION OF APPOINTMENT OF INDEPENDENT REGISTERED PUBLIC ACCOUNTING FIRM | 50 |
| ADDITIONAL INFORMATION | 51 |

FORUM ENERGY TECHNOLOGIES, INC. 920 Memorial City Way, Suite 1000 Houston, Texas 77024

PROXY STATEMENT FOR 2015 ANNUAL MEETING OF STOCKHOLDERS

This proxy statement is furnished in connection with the solicitation of proxies by our board of directors for use at the 2015 Annual Meeting of Stockholders of Forum to be held on May 15, 2015, or at any adjournment or postponement thereof, at the time and place and for the purposes specified in the accompanying notice of annual meeting.

We have elected to provide access to our proxy materials over the Internet and are sending a Notice of Internet Availability of Proxy Materials (the "Notice") to our stockholders of record. All stockholders will have the ability to access the proxy materials. Instructions on how to access the proxy materials over the Internet or to request a printed copy may be found on the Notice.

All properly executed written proxies delivered pursuant to this solicitation, and not later revoked, will be voted at the annual meeting in accordance with the instructions given in the proxy. When voting regarding the election of directors, stockholders may vote in favor of all nominees, withhold their votes as to all nominees or withhold their votes as to specific nominees. When voting regarding the approval of the compensation of our named executive officers and the ratification of the appointment of our independent registered public accounting firm, stockholders may vote for or against the proposal or may abstain from voting. Stockholders should vote their shares on the proxy card we have provided. If no choice is indicated, proxies that are signed and returned will be voted as recommended by our board of directors.

All shares of our common stock represented by properly executed and unrevoked proxies will be voted if such proxies are received in time for the meeting.

QUORUM, VOTE REQUIRED AND REVOCATION OF PROXIES

The board of directors has established March 23, 2015 as the record date for the determination of stockholders entitled to notice of and to vote at the annual meeting. As of the record date, 90,026,316 shares of common stock were outstanding. Each share of common stock is entitled to one vote upon each matter to be voted on at the meeting. The presence, in person or by proxy, of the holders of a majority of the outstanding shares of common stock at the annual meeting is necessary to constitute a quorum.

The four nominees for director who receive the greatest number of votes cast at the meeting will be elected as directors. Cumulative voting is not permitted in the election of directors. The approval of the compensation of our named executive officers on an advisory basis and the ratification of the appointment of our independent registered public accounting firm is subject to the approval of a majority of the shares of common stock present in person or by proxy at the meeting and entitled to vote on the matter.

Brokers holding shares of our common stock must vote according to specific instructions they receive from the beneficial owners of those shares. If brokers do not receive specific instructions, brokers may in some cases vote the shares in their discretion. The New York Stock Exchange, however, precludes brokers from exercising voting discretion on certain proposals without specific instructions from the beneficial owner. Under NYSE rules, brokers holding shares in "street name" for their beneficial holder clients will have discretion to vote only on the ratification of the appointment of our independent registered public accounting firm. Brokers cannot vote on the other matters to be considered at the meeting without instructions from the beneficial owners. If you do not instruct your broker how to vote on those matters, your broker will not vote on your behalf.

Abstentions and broker non-votes are counted as present in determining whether the quorum requirement is satisfied. For purposes of determining the outcome of any question as to which the broker has indicated that it does not have discretionary authority to vote, these shares will be treated as not present with respect to that question, even

though those shares are considered present for quorum purposes and may be entitled to vote on other questions. Because the four nominees for director who receive the greatest number of votes cast at the meeting will be elected as directors, abstentions and broker non-votes will not affect the outcome of the voting on the elections. Because the approval of the compensation of our named executive officers on an advisory basis and the ratification of the appointment of our independent registered public accounting firm requires the approval of a majority of the shares of common stock present in person or by proxy at the meeting and entitled to vote on the matter, abstentions will have the same effect as votes against these proposals. Broker non-votes, on the other hand, will not affect the outcome of the voting with respect to such proposals.

Any holder of our common stock has the right to revoke his or her proxy at any time prior to the voting thereof at the annual meeting by: (1) filing a written revocation with the Secretary prior to the voting of such proxy, (2) giving a duly executed proxy bearing a later date, or (3) attending the annual meeting and voting in person. Attendance by a stockholder at the annual meeting will not itself revoke his or her proxy. If you hold your shares in the name of a bank, broker or other nominee, you should follow the instructions provided by your bank, broker or nominee in revoking your previously granted proxy.

If your properly executed proxy does not indicate how you wish to vote your common stock, the persons named on the proxy card will vote as follows:

Proposal 1: "FOR ALL";

Proposal 2: "FOR"; and

Proposal 3: "FOR".

COST AND METHOD OF PROXY SOLICITATION

We will bear the cost of the solicitation of proxies. In addition to solicitation by mail, our directors, officers and employees may solicit proxies from stockholders by telephone or facsimile or in person. Proxy materials will be furnished without cost to brokers, dealers and other custodian nominees and fiduciaries to forward to the beneficial owners of shares held in their names.

OUR DIRECTORS

Our board of directors is divided into three classes of directors serving staggered three-year terms. Set forth below are the names of, and certain information with respect to, our directors, including the four nominees for election to the Class III positions on our board of directors, as of March 23, 2015.

| Name | Director Class | Age | Position(s) |
|---------------------|-------------------|-----|------------------------------------------------------------------------|
| C. Christopher Gaut | Ι | 58 | President, Chief Executive Officer, Chairman of the Board of Directors |
| Evelyn M. Angelle | П | 47 | Director |
| David C. Baldwin | Ι | 52 | Director |
| John A. Carrig | Π | 63 | Director |
| Michael McShane* | III | 60 | Director |
| Franklin Myers | Ι | 62 | Director |
| Terence M. O'Toole* | III | 56 | Director |
| Louis A. Raspino* | III | 62 | Director |
| John Schmitz* | III | 54 | Director |
| Andrew L. Waite | П | 54 | Director |
| | | | |

Nominee for election as Class III director at the 2015 Annual Meeting of Stockholders

C. Christopher Gaut. Mr. Gaut has served as our President, Chief Executive Officer and Chairman of the board of directors since August 2010 and as one of our directors since December 2006. He served as a consultant to L.E. Simmons & Associates, Incorporated ("LESA"), the ultimate general partner of SCF-V, L.P., SCF 20212A, L.P., SCF-VI, L.P., SCF 2012B, L.P. and SCF-VII, L.P. (collectively, "SCF"), our largest stockholder, from November 2009 to August 2010. Mr. Gaut served at Halliburton Company, a leading diversified oilfield services company, as President of the Drilling and Evaluation Division and prior to that as Chief Financial Officer, from March 2003 through April 2009. From April 2009 through November 2009, Mr. Gaut was a private investor. Prior to joining Halliburton Company in 2003, Mr. Gaut was the Co-Chief Operating Officer of Ensco International, a provider of offshore contract drilling services. He also served as Ensco's Chief Financial Officer from 1988 until 2003. Mr. Gaut is currently a member of the board of directors of Ensco plc. Mr. Gaut's experience as our chief executive officer; previous executive leadership roles of energy companies; operational and financial expertise in the oil and gas business; knowledge of the demands and expectations of our customers; and service as a board member of another public company make him well qualified to serve on our board of directors.

Evelyn M. Angelle. Ms. Angelle was appointed as a director of Forum in February 2011. From January 2014 through January 2015, Ms. Angelle served as Senior Vice President—Supply Chain for Halliburton, responsible for global procurement, materials, logistics and manufacturing. From January 2011 until December 2013, Ms. Angelle was Senior Vice President and Chief Accounting Officer for Halliburton, responsible for financial reporting, planning, budgeting, financial analysis and accounting services. From January 2008 until January 2011, Ms. Angelle was Vice President, Corporate Controller and Principal Accounting Officer for Halliburton. From December 2007 until January 2008, Ms. Angelle was Vice President of Operations Finance for Halliburton, leading finance employees located around the world. From April 2005 until November 2007, she also served as Vice President of Investor Relations, overseeing Halliburton's communications and relationships with investors and analysts. Prior to that, she was responsible for internal and external reporting of consolidated financial statements, technical accounting research and consultation and income tax accounting. Since January 2015, Ms. Angelle has been a private investor and philanthropist. Before joining Halliburton, Ms. Angelle worked for 15 years in the audit department of Ernst & Young LLP, where she specialized in serving large, multinational public companies and provided technical accounting and consultation to clients and other professionals. She is a certified public accountant in Texas and a certified management accountant. Ms. Angelle serves on the board of directors and on the executive committees of Junior Achievement of Southeast Texas and Junior Achievement USA. As a result of her

professional experience, Ms. Angelle possesses particular knowledge in accounting, internal controls and public company disclosure compliance. In addition, she brings added judgment about supply chain, investor relations and the financial management of a large organization.

David C. Baldwin. Mr. Baldwin was appointed as a director of Forum in May 2005. Mr. Baldwin is Co-President of LESA, the ultimate general partner of SCF and a private equity firm, and has held various positions since joining LESA in 1991. Prior to joining LESA, Mr. Baldwin was a drilling and production engineer with Union Pacific Resources, an independent natural gas and oil exploration and production company. Mr. Baldwin serves as a director of Rockwater Energy Solutions, Inc., a private energy services company; Beckman Production Services, Inc., a private energy services company; Oil Patch, Inc., a private energy services company; and served as a director of Complete Production Services, Inc., a provider of specialized oil and gas completion and production services. Mr. Baldwin assists the board of directors through his extensive experience in identifying strategic growth trends in the energy industry and evaluating potential transactions. Further, his service as a Managing Director of the general partner of our largest stockholder provides a valuable perspective into its insights and interests.

John A. Carrig. Mr. Carrig was appointed as a director of Forum in July 2011. He retired from ConocoPhillips on March 1, 2011, having most recently served as President and Chief Operating Officer since 2008, where he was responsible for global Exploration and Production, Refining and Marketing, Commercial, Project Development and Procurement and the Health, Safety and Environment functions. Mr. Carrig served as Executive Vice President, Finance, and Chief Financial Officer from 2002 to 2008. Prior to the merger with Conoco Inc. in 2002, Mr. Carrig was with Phillips Petroleum Company, where he was named Senior Vice President and Chief Financial Officer in 2001. In 2000, he joined Phillips' management committee as Senior Vice President and Treasurer. From 1996 to 2000, he was Vice President and Treasurer. Mr. Carrig served as Treasurer in 1995 and Assistant Treasurer in 1994. He joined Phillips in 1978 as a tax attorney. He has been a private investor and engaged in charitable endeavors since his retirement from ConocoPhillips. Mr. Carrig serves on the board of directors of Skanska AB, a construction and development company; TRC Companies Inc., an engineering, consulting, and construction management company; and WPX Energy, Inc., an oil, natural gas and natural gas liquids producer. The board of directors selected Mr. Carrig due to the length and breadth of his experience in the oil and gas industry, the perspective he brings as a result of his long service as an executive of a major public company with global reach and his strategic, financial and management acumen. In addition, Mr. Carrig brings valuable insight as a result of his long history as a customer for oilfield equipment and services.

Michael McShane. Mr. McShane was appointed as a director of Forum in September 2010. Mr. McShane also currently serves as an Operating Partner to Advent International, an international private equity fund. Mr. McShane has been a director of Spectra Energy Corp., a provider of natural gas infrastructure, since April 2008; Complete Production Services, Inc., a provider of specialized oil and gas completion and production services, from March 2007 until February 2012; Superior Energy Services, Inc., a provider of specialized oilfield services and equipment, since the completion of Superior Energy's acquisition of Complete Production Services in February 2012; and Oasis Petroleum Inc., an exploration and production company, since May 2010. Previously, Mr. McShane served as a director, and President and Chief Executive Officer of Grant Prideco, Inc., a manufacturer and supplier of oilfield drill pipe and other drill stem products, from June 2002 until April 2008, having also served as Chairman of the Board from May 2003 through April 2008. Prior to joining Grant Prideco, Mr. McShane was Senior Vice President—Finance and Chief Financial Officer and director of BJ Services Company, a provider of pressure pumping, cementing, stimulation and coiled tubing services for oil and gas operators, from 1990 to June 2002 and Vice President—Finance from 1987 to 1990 while BJ Services Company was a division of Baker Hughes Incorporated. Mr. McShane joined BJ Services Company in 1987 from Reed Tool Company, where he was employed for seven years in various financial management positions. The board of directors is nominating Mr. McShane because of his expansive knowledge of the oil and gas industry, as well as relationships with chief executive of the senior management and chief financial officer within the oilfield service companies throughout the world. He brings to the board of directors his experience as a senior leader and chief financial officer within the oilfield service industry, as well as his leadership as chairman and

Franklin Myers. Mr. Myers was appointed as a director of Forum in September 2010 and the Lead Independent Director of the board of directors in December 2011. Mr. Myers serves as Senior Advisor to Quantum Energy Partners, a Houston-based private equity firm. Previously, Mr. Myers served as Senior Advisor to Cameron International Corporation, a publicly traded provider of flow equipment products, from April 2008 through March 2009, prior to which, from 2003 through March 2008, he served as the Senior Vice President and Chief Financial Officer. From 1995 to 2003, he served as Senior Vice President and President of a division within Cooper Cameron Corporation. as well as General Counsel and Secretary. Prior to joining Cooper Cameron Corporation in 1995, Mr. Myers served as Senior Vice President and General Counsel of Baker Hughes Incorporated, and as attorney and partner at the law firm of Fulbright & Jaworski (now known as Norton Rose Fulbright). Mr. Myers serves on the board of directors of ION Geophysical Corporation, a technology-focused seismic solutions company, Comfort Systems USA, Inc., a national heating, ventilation and cooling company, and HollyFrontier Corporation, a refining and marketing company. Mr. Myers also served as an operating adviser for Paine Partners, a private equity fund, from 2009 through December 2012. Mr. Myers is extensive experience as both a financial and legal executive makes him uniquely qualified as a valuable member of our board of directors. Mr. Myers has been responsible for numerous successful finance and acquisition transactions throughout his career, and his expertise gained through those experiences has proven to be a significant resource for our board of directors. In addition, Mr. Myers's service on boards of directors of other NYSE-listed companies enables him to observe and advise on favorable governance practices pursued by other public companies.

Terence M. O'Toole. Mr. O'Toole was appointed as a director of Forum and a member of the Nominating, Governance & Compensation Committee in April 2012. Mr. O'Toole is the Co-Managing Partner of Tinicum Incorporated, the management company of each of Tinicum L.P., Tinicum Capital Partners II, L.P., and Tinicum Capital Partners II Add-On, L.P. (and each of their affiliated partnerships), together all such partnerships referred to herein as the "Tinicum Partnerships". Mr. O'Toole is also the co-managing member of the general partner of each of the Tinicum Partnerships and the co-managing member of the general partner of zono to joining the Tinicum Partnerships in January 2006, Mr. O'Toole spent twenty-one years at Goldman, Sachs & Co., where he was a partner, a member of the investment committee and the partnership committee, and the chief operating officer of the principal investment area. Mr. O'Toole is currently a member of the board of directors of various privately held companies in which Tinicum has an investment, including Specialty Waste Partners, Inc., a waste removal company; Skyway Towers Holdings II LLC, a developer, owner and operator of wireless communications towers in the United States; EGI Holdings, LLC and Enesco LLC, U.S.-based producers of giftware and home and garden decor products; F&W Media, Inc., a content and e-commerce company to enthusiast communities; Pontos Aqua Holdings, LLC, an aquaculture company; and Ashby Street Outdoor Holdings, LLC, an owner and operator of outdoor advertising structures. The board of directors is nominating Mr. O'Toole because his experience in evaluating and completing numerous acquisitions, and his extensive knowledge of financial markets, make him well qualified to serve on our board of directors. In addition, Mr. O'Toole's experience serving on the boards of directors of other companies provides him with exposure to a variety of governance practices and has proven valuable in board deliberations.

Louis A. Raspino. Mr. Raspino was elected as a director of Forum in January 2012. He was named President, Chief Executive Officer and a director of Pride International, Inc., a contract drilling company, in June 2005 and served in that capacity until its acquisition by Ensco plc in May 2011. Mr. Raspino has been a private investor since June 2011. He joined Pride International in December 2003 as Executive Vice President and Chief Financial Officer. From July 2001 until December 2003, he served as Senior Vice President, Finance and Chief Financial Officer of Grant Prideco, Inc. From February 1999 until March 2001, he held various senior financial positions, including Vice President of Finance for Halliburton Company. From October 1997 until July 1998, he was a Senior Vice President at Burlington Resources, Inc. From 1978 until its merger with Burlington Resources, Inc. in 1997, he held a variety of positions of increasing responsibility at Louisiana Land and Exploration Company, most recently as Senior Vice President, Finance and Administration and Chief Financial Officer. Mr. Raspino is also a director of Chesapeake Energy Corporation, an oil and natural gas company, and Dresser-Rand Group Inc., a supplier of custom-engineered rotating equipment for applications in the oil, gas, process and power industries. The board of directors is nominating Mr. Raspino because his significant experience as an executive officer of other energy companies, service as a member of other boards of directors, and his operational, strategic and financial expertise in the oil and gas business make him well qualified to serve on our board of directors.

John Schmitz. Mr. Schmitz was appointed as a director of Forum in September 2010. Mr. Schmitz currently serves as the Chairman and Chief Executive Officer of Select Energy Services, LLC, an oil and gas services company, a position he has held since January 2007. In addition to his Board service at Forum and Select Energy,

Mr. Schmitz serves on the Boards of Silver Creek Oil & Gas, LLC (the surviving entity of the merger of Alta Natural Resources, LLC and HEP Oil Company, Ltd.), Nine Energy Services, Inc., CP Energy Holdings, LLC, and Synergy Energy Holdings, LLC, among others. Prior to his current involvement at Select Energy Services, LLC, Mr. Schmitz served as the North Texas Division Manager for Complete Production Services, Inc., a provider of specialized services and products focused on helping oil and gas companies develop hydrocarbon reserves, reduce costs and enhance production. Mr. Schmitz is also the President of Sunray Capital GP, LLC, a Texas limited liability company, the general partner of Sunray Capital, LP, and President of Schmitz & Schmitz Properties, Inc., a Texas limited partnership, the general partner of B-29 Investments, LP. The board of directors is nominating Mr. Schmitz because his keen insight into emerging trends in North American shale plays and the types of equipment needed to service producers' requirements make him well qualified to serve on our board of directors. He also has knowledge of other manufacturers' capabilities and their reputations for quality and deliverability, providing a valuable perspective on our evaluation of potential acquisitions.

Andrew L. Waite. Mr. Waite was appointed as a director in August 2010. Mr. Waite is Co-President of LESA, the ultimate general partner of SCF, and has been an officer of that company since October 1995. He was previously Vice President of Simmons & Company International, where he served from August 1993 to September 1995. From 1984 to 1991, Mr. Waite held a number of engineering and project management positions with the Royal Dutch/Shell Group, an integrated energy company. Mr. Waite served on the board of directors of Complete Production Services, Inc., a provider of specialized oil and gas completion and production services, from 2005 to 2009; Hornbeck Offshore Services, Inc., a provider of marine services to exploration and production, oilfield service, offshore construction and military customers, from 2000 to 2006; and Oil States International, Inc., a leading manufacturer of equipment for deepwater production facilities and subsea pipelines and a leading service provider to the oil and gas industry, from 1995 to 2006. Mr. Waite's extensive experience in identifying strategic growth trends in the energy industry and evaluating potential transactions makes him well qualified to serve on our board of directors. Further, his service as Co-President of LESA provides a valuable perspective into its insights and interests.

SECURITY OWNERSHIP

The following table sets forth information as of March 23, 2015 with respect to the beneficial ownership of our common stock by (1) each of our stockholders who is known by us to be a beneficial owner of more than 5% of our common stock, (2) our directors and director nominees and the persons named in the "Summary Compensation Table" below and (3) all of our current executive officers and directors as a group. Unless otherwise indicated, all of such stock is owned directly, and the indicated person or entity has sole voting and investment power.

| <u>Name and Address</u> Stockholders owning 5% or more: | Number of Shares Beneficially Owned (1) | Percent of Class |
|-------------------------------------------------------------------------------------------------------------------------------|-----------------------------------------------|------------------|
| SCF-V, L.P. and Related Entities 600 Travis Street, Suite 6600 Houston, TX 77002 (2). Directors and Nominees: | 24,257,800 | 26.9 |
| C. Christopher Gaut (3) | 3,299,946 | 3.6 |
| Evelyn M. Angelle | 24,271 | * |
| David C. Baldwin (2)(4) | 24,278,908 | 27.0 |
| John A. Carrig (5) | 63,916 | * |
| Michael McShane | 80,471 | * |
| Franklin Myers | 84,687 | * |
| Terence M. O'Toole (6) | 2,681,082 | 3.0 |
| Louis A. Raspino | 69,598 | * |
| John Schmitz (7) | 2,188,417 | 2.4 |
| Andrew L. Waite (2)(8) | 24,263,775 | 27.0 |
| Other Named Executive Officers: | | |
| Prady Iyyanki | 26,172 | * |
| James W. Harris | 517,691 | * |
| James L. McCulloch | 445,486 | * |
| Pablo Mercado | 77,791 | * |
| Wendell R. Brooks | 554,494 | * |
| All current executive officers and directors as a group (16 persons) | 34,123,592 | 37.9 |

* Less than 1% of issued and outstanding shares of common stock.

(1) The number of shares beneficially owned by the directors, director nominees and executive officers listed in the table includes shares that may be acquired within 60 days of March 23, 2015 by exercise of stock options or vesting of restricted stock units is as follows: Mr. Gaut — 2,360,603; Ms. Angelle — 9,462; Mr. Carrig — 4,911; Mr. McShane — 27,158; Mr. Raspino — 3,089; Mr. Schmitz — 17,908; Mr. Iyyanki — 26,172; Mr. Harris — 324,081; Mr. McCulloch — 176,221; Mr. Mercado — 55,940; and Mr. Brooks — 398,216; and all current executive officers and directors as a group — 3,244,405.

(2) SCF-V, L.P. is the direct owner of 8,173,774 shares, SCF 2012A, L.P. is the direct owner of 2,293,605 shares, SCF-VI, L.P. is the direct owner of 4,780,622 shares, SCF 2012B, L.P. is the direct owner of 1,315,558 shares and SCF-VII, L.P. is the direct owner of 7,694,241 shares. L.E. Simmons is the sole member and Chairman of the board of directors of LESA, which is the ultimate general partner of SCF. L.E. Simmons may be deemed to beneficially own the common stock beneficially owned or deemed to be beneficially owned by SCF and may be deemed to have voting and investment control over the securities. Mr. Simmons disclaims beneficial ownership of such shares.

- (3) Includes 323,944 shares held in trust, half of which are held for the benefit of Mr. Gaut and half of which are held for the benefit of his spouse. Mr. Gaut is the trustee of the trust which is for his benefit, and his spouse is the trustee of the trust which is for her benefit. Mr. Gaut disclaims beneficial ownership of all shares held in trust for his spouse.
- (4) Mr. Baldwin is the direct owner of 21,108 shares of common stock that were issued to him in connection with his service on our board of directors. 6,692 of such shares are subject to a one year vesting period measured from the date of grant (2/20/2015). Mr. Baldwin serves as Co-President of LESA and, as such, may be deemed to have voting and investment power over the shares of common stock owned by the Funds. Mr. Baldwin disclaims beneficial ownership of such shares.
- (5) Includes 18,000 shares held in trust for the benefit of Mr. Carrig's children. Mr. Carrig serves as trustee of the trust and disclaims beneficial ownership of the shares held by the trust.
- (6) Includes 14,416 shares of common stock that were issued to Mr. O'Toole in connection with his service on our board of directors. In addition, Tinicum FET, LLC ("Tinicum FET") directly owns 2,666,666 shares of common stock. The manager of Tinicum FET is Tinicum Lantern III L.L.C. ("Tinicum Lantern III"). Mr. O'Toole is a co-managing member of Tinicum Lantern III. As such, Mr. O'Toole may be deemed to have voting and investment power over Tinicum FET's portfolio. Mr. O'Toole disclaims beneficial ownership of the shares held by Tinicum FET.
- (7) Mr. Schmitz is the direct owner of 39,162 shares of common stock that were issued to him in connection with his service on our board of directors. 6,692 of such shares are subject to a one year vesting period measured from the date of grant (2/20/2015). The remaining 2,131,347 shares of common stock are owned directly by B-29 Family Holdings, LLC, a Texas limited liability company ("B-29 Holdings"). Mr. Schmitz maintains a 90.69% membership interest in B-29 Holdings. As such, Mr. Schmitz may be deemed to have voting and investment power over the shares of common stock owned by B-29 Holdings. Mr. Schmitz disclaims beneficial ownership of such shares, except to the extent of his pecuniary interest therein.
- (8) Mr. Waite serves as Co-President of LESA and, as such, may be deemed to have voting and investment power over the shares of common stock owned by the Funds. Mr. Waite disclaims beneficial ownership of such shares.

ELECTION OF DIRECTORS

The board of directors currently comprises ten members. The ten members are divided into three classes having three members in each of Class I and II and four members in Class III. Each class is elected for a term of three years, so that the term of one class of directors expires at each annual meeting of stockholders. The term of the four current Class III directors will expire at the annual meeting. The terms of the Class I directors expire at the annual meeting of stockholders to be held in 2016 and the terms of the Class III directors expire at the annual meeting of stockholders to be held in 2017.

Nominees for Election

The board of directors, upon the recommendation of the Nominating, Governance & Compensation Committee, or "Committee", has nominated for submission to the stockholders Messrs. McShane, O'Toole, Raspino and Schmitz as Class III directors for a term of three years, each to serve until the annual meeting of stockholders in 2018 or until his successor is elected and qualified. If any of the nominees becomes unavailable for any reason, which is not anticipated, the board of directors, in its discretion, may designate a substitute nominee. If you have filled out the accompanying proxy card, your vote will be cast for the substitute nominee. Our board of directors has determined that Messrs. McShane, O'Toole, Raspino and Schmitz are "independent" as that term is defined by the applicable NYSE listing standards.

Vote Required and Board Recommendation

If a quorum is present at the annual meeting, the four nominees receiving the greatest number of votes cast will be elected as directors. Your board of directors unanimously recommends a vote "FOR ALL" of the aforementioned four director nominees.

CORPORATE GOVERNANCE

Board of Directors. The board of directors is responsible for oversight of our business and affairs. To assist it in carrying out its duties, the board of directors has delegated certain authority to our Audit Committee and Nominating, Governance & Compensation Committee. The board of directors also delegated, and may in the future delegate, certain authority to other committees of the board of directors from time to time. During 2014, the board of directors held four meetings. Each current director attended at least 75% of the total number of meetings of the board of directors and of the committees. Directors are expected to attend meetings of the board of directors and meetings of the board of directors and meetings of the board of directors and meetings of committees. Directors are expected to attend meetings of the board of directors and meetings of committees. In addition, directors are encouraged to attend annual meetings of our stockholders. All of our directors attended the annual meeting of stockholders in 2014.

Code of Conduct. Our board of directors has adopted a Code of Conduct, which sets forth the standards of behavior expected of each of our employees, officers, directors and agents. The Code of Conduct describes the responsibility of our employees, officers, directors and agents to:

- protect our assets and customer assets;
- foster a safe and healthy work environment;
- deal fairly with customers and other third parties;
- conduct international business properly;
- report misconduct; and
- protect employees from retaliation.

Employees, officers and directors are required to certify annually that they have read, understand and will comply with the Code of Conduct. The Code of Conduct is available on our website at *www.f-e-t.com* under "Corporate Governance" in the "Investors" section.

Stock Ownership Requirements. To further align the interests of the directors with the long-term interests of stockholders, our board of directors has adopted a Stock Ownership Requirements Policy that requires non-employee directors to own shares equal to five times the annual base cash retainer in effect as of January 1 of each year. Directors are expected to reach this level of target ownership within five years of joining our board of directors in an individual capacity (other than pursuant to an agreement with a stockholder of the Company) or February 21, 2018, whichever is later. Actual shares of stock, restricted stock units (including deferred stock units) and earned but unvested performance shares may be counted in satisfying the stock ownership guidelines. Each of our director's ownership relative to the policy and make recommendations as appropriate. In addition, as described more fully in the Compensation Discussion & Analysis section under "Other practices, policies and guidelines," our officers are required to own specified amounts of our stock, set at a multiple of the officers' base annual salary. Each of our executive officers satisfies the stock ownership requirements set forth in the policy.

Corporate Governance Guidelines. The board of directors has established Corporate Governance Guidelines to assist the board in the exercise of its responsibilities under applicable law and the NYSE listing standards. The guidelines provide a framework for our company's governance and the board's activities, covering such matters as determining director independence, director orientation and continuing education, director responsibilities, director access to independent advisers and management, annual evaluations of the board and other corporate governance practices and principles. The guidelines are available on our website at *www.f-e-t.com* under "Corporate Governance" in the "Investors" section.

Director Independence. It is the policy of the board of directors that a majority of the members of the board of directors and all of the members of the Audit Committee and the Nominating, Governance & Compensation Committee qualify as "independent directors" in accordance with the NYSE listing standards. In addition, it is the policy of the board of directors that all the members of the Audit Committee also satisfy the criteria for independence under applicable provisions of the U.S. Securities Exchange Act of 1934 (the "Exchange Act") and applicable SEC rules. No director is considered independent unless the board of directors affirmatively determines that he or she has no material relationship with us, either directly or as a partner, stockholder or officer of an organization that has a relationship with us. The NYSE listing standards include objective tests that can disqualify a director from being treated as independent, as well as a subjective element, under which the board of directors must affirmatively determine that each independent director has no material relationship with us, either directly or as a partner, stockholder or officer of an organization that has a relationship with us. The board of directors considers all relationship with us, either directly or as a partner, stockholder or officer of an organization that has a relationship with us. The board of directors considers all relationship with us, either directly or as a partner, stockholder or officer of an organization that has a relationship with us. The board of directors considers all relevant facts and circumstances in making independence determinations.

Our board of directors has determined that all nine of our current non-management directors (Ms. Angelle and Messrs. Baldwin, Carrig, McShane, Myers, O'Toole, Raspino, Schmitz and Waite) qualify as "independent directors" in accordance with the listing standards of the NYSE and that each member of the Audit Committee and the Nominating, Governance & Compensation Committee qualifies as "independent" under the Exchange Act and applicable SEC rules.

In making its subjective determination that each such director is independent, the board of directors reviewed and discussed information provided by the directors and us with regard to each director's business and personal activities as they may relate to our company and management. The board of directors considered the transactions in the context of the NYSE's objective listing standards, our Corporate Governance Guidelines, the additional standards established for members of audit committees and the SEC and U.S. Internal Revenue Service standards for compensation committee members.

In connection with its determination as to the independence of Messrs. Baldwin and Waite, our board of directors considered the relationships between Forum and SCF and its affiliates, our largest stockholder. In addition, in connection with its determination as to the independence of Mr. O'Toole and Mr. Schmitz, our board of directors considered the relationships between Tinicum and companies affiliated with Mr. Schmitz, respectively, and us. With respect to Tinicum, concurrently with our initial public offering, we issued 2,666,666 shares of our common stock at the public offering price less the underwriting discount in a private placement to Tinicum. In connection with the private placement, Tinicum obtained piggyback registration rights described below with respect to SCF. For a description of the agreements and transactions between us and each of SCF and its affiliates, and Mr. Schmitz, please see "Conflicts of Interest and Related Person Transactions." Our board of directors believes that these transactions and relationships do not adversely affect Messrs. Baldwin's, O'Toole's, Schmitz's or Waite's ability or willingness to act in the best interests of Forum and its stockholders or otherwise compromise each such director's independence. None of our directors serves as a director, executive officer or employee of a non-profit organization to which we made payments or contributions in excess of \$25,000 over the last three fiscal years.

Separation of Chairman and CEO Roles. Our bylaws give the board of directors the flexibility to determine whether the roles of Chairman and Chief Executive Officer should be combined or separate. Our board of directors has chosen to combine the roles of Chief Executive Officer and Chairman of the Board, both of which are held by Mr. Gaut. The board of directors believes that having Mr. Gaut fill both roles remains the best leadership structure for us at this time. During periods in which the offices of Chairman and Chief Executive Officer are combined, our Corporate Governance Guidelines provide that there shall be a Lead Independent Director. Mr. Myers is our Lead Independent Director. As Lead Independent Director, he presides over the executive sessions of the independent and non-management directors. Except for Mr. Gaut, the board of directors is composed of independent directors.

Executive Sessions. The non-management directors meet regularly in executive session without management participation after regularly scheduled board meetings. In addition, our Corporate Governance Guidelines provide that, if the group of non-management directors includes a director who is not independent under NYSE listing standards, the independent directors will meet in executive session at least once annually. Currently, the director who presides at these meetings is the Lead Independent Director. Our Corporate Governance Guidelines provide that, if the Lead Independent Director ceases to be independent, then the presiding director will be chosen by a vote of the non-management directors or independent directors, as the case may be.

Board's Role in Risk Oversight. Our board of directors is actively involved in oversight of risks that could affect us. This oversight function is conducted primarily through committees of our board of directors, but the full board of directors retains responsibility for general oversight of risks. The Audit Committee is charged with oversight of our system of internal controls and risks relating to financial reporting, legal, regulatory and accounting compliance. Our board of directors satisfies its oversight responsibility through full reports from the Audit Committee chair regarding the committee's considerations and actions, as well as through regular reports directly from officers responsible for oversight of particular risks within us. In addition, we have internal audit systems in place to review adherence to policies and procedures, which are supported by a separate internal audit department.

Accounting and Auditing Concerns. The Audit Committee has established procedures to receive, retain and treat complaints regarding accounting, internal accounting controls or auditing matters and to allow for the confidential and anonymous submission by employees of concerns regarding questionable accounting or auditing matters.

Communication with the Board. Stockholders and other interested parties may make their concerns known confidentially to the board of directors or the non-management directors by submitting a communication in an envelope addressed to the "Board of Directors," a specifically named non-management director or the "Non-Management Directors" as a group, in care of the Secretary. All such communications will be conveyed, as applicable, to the full board of directors, the specified non-management director or the non-management directors as a group.

Organization of the Committees of the Board of Directors

Nominating, Governance & Compensation Committee. The Nominating, Governance & Compensation Committee currently consists of Michael McShane (Chairperson), John A. Carrig, Terence M. O'Toole and Louis A. Raspino. Each of the committee members is a "non-employee director" as defined under Rule 16b-3 of the Exchange Act and an "outside director" as defined in section 162(m) of the Internal Revenue Code of 1986. The purposes of the Nominating, Governance & Compensation Committee are, among others, to:

- Advise the board of directors and make recommendations regarding appropriate corporate governance practices and assist the board of directors in implementing those practices;
- Assist the board of directors by identifying individuals qualified to become members of the board of directors, and recommending director nominees to the board of directors;
- Advise the board of directors about the appropriate composition of the board of directors and its committees;
- Review, evaluate and approve our agreements, plans, policies and programs to compensate our corporate officers and directors;
- Review and discuss with our management the compensation discussion and analysis included in this proxy statement and to determine whether to
 recommend to the board of directors that compensation discussion and analysis be included in this proxy statement, in accordance with applicable
 rules and regulations; and
- Perform such other functions as the board of directors may assign to the committee from time to time.

The committee held four meetings during 2014. The board of directors has adopted a written charter for the Nominating, Governance & Compensation Committee, which is available on our website at *www.f-e-t.com* as described above.

Although the board of directors does not have a formal diversity policy, the Nominating, Governance & Compensation Committee, when assessing the qualifications of prospective nominees to the board of directors, considers diversity in its broadest sense, including persons diverse in perspectives, personal and professional experiences, geography, gender, race and ethnicity. This process has resulted in a board of directors that is comprised of highly qualified directors that reflect diversity as we define it.

Each nominee's personal and professional integrity, experience, skills, ability and willingness to devote the time and effort necessary to be an effective board member, and commitment to acting in the best interests of our company and our stockholders, are also factors. The board of directors does not select director nominees on the basis of race, color, gender, national origin, citizenship, marital status or religious affiliation.

The Nominating, Governance & Compensation Committee will consider director candidates recommended by stockholders. If a stockholder wishes to recommend a director for nomination by the committee, the stockholder should submit the recommendation in writing to the Chairperson, Nominating, Governance & Compensation Committee, in care of the Secretary, Forum Energy Technologies, Inc., 920 Memorial City Way, Suite 1000, Houston, Texas 77024. The recommendation should contain the following information:

- The name, age, business address and residence address of the nominee and the name and address of the stockholder making the nomination;
- The principal occupation or employment of the nominee;
- The number of shares of each class or series of our capital stock beneficially owned by the nominee and the stockholder and the period for which those shares have been owned; and
- Any other information the stockholder may deem relevant to the committee's evaluation.

Candidates recommended by stockholders are evaluated on the same basis as candidates recommended by our directors, executive officers, third-party search firms or other sources.

Audit Committee. The Audit Committee currently consists of Ms. Evelyn M. Angelle (Chairperson) and Messrs. Franklin Myers and John Schmitz. The board of directors has determined that Ms. Angelle and Mr. Myers each is an "audit committee financial expert" as defined by applicable SEC rules. The committee's purposes are to assist the board of directors with overseeing:

- The integrity of our financial statements;
- Our compliance with legal and regulatory requirements;
- The qualifications, independence and performance of our independent auditors; and
- The effectiveness and performance of our internal audit function.

The committee held eight meetings during 2014. The board of directors has adopted a written charter for the Audit Committee, which is available on our website at *www.f-e-t.com* as described above.

Compensation Committee Interlocks and Insider Participation. During the fiscal year ended December 31, 2014, none of our executive officers served as (1) a member of the compensation committee (or other board committee performing equivalent functions or, in the absence of any such committee, the entire board of directors) of another entity, one of whose executive officers served on our Nominating, Governance & Compensation Committee (2) a director of another entity, one of whose executive officers served on our Nominating, Governance & Compensation Committee or (3) a member of the compensation committee (or other board committee performing equivalent functions) of another entity, one of the compensation committee or (3) a member of the compensation committee (or other board committee performing).

equivalent functions or, in the absence of any such committee, the entire board of directors) of another entity, one of whose executive officers served as one of our directors. In addition, none of the members of our Nominating, Governance & Compensation Committee (1) was an officer or employee of us during 2014, (2) was formerly an officer of the company, or (3) had any relationship requiring disclosure under any paragraph of Item 404 of Regulation S-K.

CONFLICTS OF INTEREST AND RELATED PERSON TRANSACTIONS

Procedures for approval of related person transactions

A "related person transaction" is a transaction, arrangement or relationship in which we or any of our subsidiaries was, is or will be a participant, the amount of which involved exceeds \$120,000, and in which any related person had, has or will have a direct or indirect material interest. A "related person" means:

- any person who is, or at any time during the applicable period was, one of our executive officers or one of our directors;
- any person who is known by us to be the beneficial owner of more than 5% of our common stock;
- any immediate family member of any of the foregoing persons, which means any child, stepchild, parent, stepparent, spouse, sibling, mother-in-law, father-in-law, son-in-law, daughter-in-law, brother-in-law or sister-in-law of a director, executive officer or a beneficial owner of more than 5% of our common stock and any person (other than a tenant or employee) sharing the household of such director, executive officer or beneficial owner of more than 5% of our common stock; and
- any firm, corporation or other entity in which any of the foregoing persons is a partner or principal or in a similar position or in which such person has a 10% or greater beneficial ownership interest.

Our board of directors has adopted a written related person transactions policy, pursuant to which the Audit Committee reviews all material facts of all related person transactions and either approves or disapproves entry into the transaction, subject to certain limited exceptions. In determining whether to approve or disapprove entry into a related party transaction, the Audit Committee takes into account, among other factors, the following: (1) whether the transaction is on terms no less favorable than terms generally available to an unaffiliated third-party under the same or similar circumstances, (2) the extent of the related person's interest in the transaction and (3) whether the transaction is material to us.

The Combination

On August 2, 2010, Forum Oilfield Technologies, Inc., ("FOT"), Global Flow Technologies, Inc. ("Global Flow"), Triton Group Holdings, LLC ("Triton"), Allied Production Services, Inc. ("Allied") and Subsea Services International, Inc. ("Subsea") combined to form Forum Energy Technologies, Inc. in a transaction we refer to as the "Combination." Prior to the Combination, SCF, through two of its private equity funds, controlled a majority of the voting interests in each of FOT, Global Flow, Triton and Subsea. SCF also held a controlling position with respect to Allied by virtue of its ownership of a substantial portion of Allied's issued and outstanding common stock and its contractual right to fill a majority of the directors' seats comprising the Allied board of directors.

One of the companies that merged into us in connection with the Combination had a subsidiary with potential exposure to asbestos liability. Pursuant to the Combination Agreement that effected the Combination (the "Combination Agreement"), certificates representing 976,615 shares of our common stock in the aggregate that would otherwise have been issued to the stockholders of the entity with litigation exposure, including SCF, at the time of the Combination (the "Escrow Stockholders") were held in escrow pending determination of our subsidiary's asbestos liability exposure. In the first quarter of 2014, following the completion of a review of our subsidiary's asbestos liability exposure, the board of directors authorized the release of all shares held in escrow to the Escrow Stockholders. Under the terms of the Combination Agreement, the Escrow Stockholders have no further obligation to us with respect thereto.

SCF Registration Rights Agreement

Demand Registration Rights. Under the Registration Rights Agreement dated August 2, 2010 we entered into with SCF (the "Registration Rights Agreement"), SCF has the right to demand on five occasions that we register with the SEC all or any portion of SCF's Registrable Securities (as such term is defined in the Registration Rights Agreement) so long as the Registrable Securities proposed to be sold on an individual registration statement have an

aggregate gross offering price of at least \$20 million (or at least \$10 million if we are then eligible to register such sale on a Form S-3 registration statement (or any comparable or successor form) (a "Demand Registration"). Holders of SCF's Registrable Securities may not require us to effect more than one Demand Registration in any six-month period. After such time that we become eligible to use Form S-3 (or comparable form) for the registration under the U.S. Securities Act of 1933 (the "Securities Act") of any of our securities, any demand request by SCF with a reasonably anticipated aggregate offering price of \$100 million may be for a "shelf" registration statement pursuant to Rule 415 under the Securities Act; provided that any such "shelf" registration statement demand request will count as two demand requests.

Pursuant to the Registration Rights Agreement and a Demand Registration made by SCF in April 2014, a secondary offering on behalf of SCF of 11,500,000 shares of our common stock was completed on May 6, 2014. We did not sell shares of common stock, receive proceeds, or pay any underwriting commissions in connection with the secondary offering.

Piggyback Registration Rights. If we propose to file a registration statement under the Securities Act, relating to an offering of our common stock (other than a registration statement filed relating to securities offered in connection with benefit plans or acquisitions or any registration statement filed in connection with an exchange offer or offering solely to our stockholders), holders of Registrable Securities can request that we include in such registration, and any related underwriting, all or a portion of their Registrable Securities.

Holdback Agreements. Each holder of Registrable Securities is subject to certain lock-up provisions that restrict transfer during the period beginning 14 days prior to, and continuing for a period not to exceed 90 days for any underwritten public offering of our equity securities, except as part of such registration (subject to an extension of such lock-up period in certain circumstances).

Registration Procedures and Expenses. The Registration Rights Agreement contains customary procedures relating to underwritten offerings and the filing of registration statements. We have agreed to pay all registration expenses incurred in connection with any registration. All underwriting discounts and selling commissions and stock transfer taxes applicable to securities registered by holders and fees of counsel to any such holder (other than as described above) will be payable by holders of Registrable Securities. Pursuant to the terms of the Registration Rights Agreement, we paid expenses of approximately \$300,000 associated with the secondary offering of 11,500,000 shares by SCF in 2014.

Indemnification and Contribution. The Registration Rights Agreement also contains customary indemnification and contribution provisions by us for the benefit of holders participating in any registration. Each holder participating in any registration agrees to indemnify us in respect of information provided by such holder to us for use in connection with such registration; provided that such indemnification will be limited to the net proceeds actually received by such indemnifying holder from the sale of Registrable Securities.

Transactions with our significant stockholders, directors and officers

During 2014, a subsidiary of Forum sold or rented certain products and equipment to Rockwater Energy Solutions, Inc., Nine Energy Service, Inc. and Nautronix, and Forum recognized revenue in an amount totaling approximately \$0.2 million, \$8.4 million and \$2.3 million, respectively. Each of these companies are portfolio companies of SCF, and Messrs. David C. Baldwin and Andrew L. Waite are Co-President of LESA, the ultimate general partner of SCF. These sales were made based on arms-length terms between the parties and represent less than 1% of the consolidated gross revenues for 2014 for each of Forum and Rockwater Energy Solutions, and less than 2% and 10% of the consolidated gross revenues for 2014 for Nine Energy Service and Nautronix.

Also during 2014, a subsidiary of Forum made aggregate lease payments to Mesa Real Estate Partners, LP for manufacturing facilities in Logan County, Oklahoma and Cooke County, Texas for approximately \$0.3 million. Mr. John Schmitz, a member of our board of directors, was a partner in Mesa Real Estate Partners, LP until May 2014. These payments represent less than 1% and 3% of the consolidated gross revenues for 2014 for Forum and for the period end May 31, 2014 for Mesa Real Estate Partners, LP. The leases were entered into in 2011 on standard terms and conditions, and Mr. Schmitz did not have any involvement in negotiating the terms of the lease nor interest in the transaction, except to the extent of his pro rata interest as a partner of Mesa Real Estate Partners, LP. In

addition, a subsidiary of Forum purchased products from and sold equipment to Bell Supply during 2014 in an amount totaling in the aggregate approximately \$3.7 million. Mr. Schmitz is the Chairman of the board of managers of Synergy Energy Holdings, LLC, Bell Supply's parent. These purchases were made on arms-length terms between the parties and represent less than 1% and 2% of the consolidated gross revenues for 2014 for Forum and Bell Supply, respectively. We also had sales of Flow Equipment products for an aggregate amount of \$0.7 million during 2014 to Select Energy Services, LLC and \$0.5 million to Crest Pumping Technologies, LLC prior to July 1, 2014. Select Energy Services, LLC is an affiliate of B-29 Investments, L.P. Mr. Schmitz is the Chairman and Chief Executive Officer of the ultimate parent of B-29 Investments, LP. These sales were made in arms-length terms between the parties and represent less than 1% of the consolidated gross revenues for 2014 for both Forum and Select Energy Services, LLC. Prior to the acquisition of Crest Pumping Technologies, LLC by Nine Energy Services, Inc. on July 1, 2014, Mr. Schmitz served on the board of managers of Crest Pumping Technologies, LLC were made in arms-length terms between the parties and represent less than 1% of the consolidated gross revenues for 2014 for both Forum and Crest Pumping Technologies, LLC, were made in arms-length terms between the parties and represent less than 1% of the consolidated gross revenues for 2014 for both Forum and Crest Pumping Technologies, LLC, respectively.

SECTION 16(a) BENEFICIAL OWNERSHIP REPORTING COMPLIANCE

Section 16(a) of the Exchange Act requires our executive officers and directors and beneficial owners of more than ten percent of any class of equity securities to file initial reports of ownership and reports of changes in ownership of our common stock with the SEC and, pursuant to rules promulgated under Section 16(a), such individuals are required to furnish us with copies of Section 16(a) reports they file. Based solely on a review of the copies of such reports furnished to us during the year ended December 31, 2014 and written representations from our officers and directors, all Section 16(a) reports applicable to our officers and directors and any beneficial owners of ten percent or more of a class of equity securities were filed on a timely basis except for two late Form 4 filings: (1) Michael D. Danford, Vice President – Human Resources, filed a late Form 4 with respect to the payment of a tax liability associated with the vesting of a performance share award by delivering to the Company 618 shares; and (2) T. Kipp Schmitt, Vice President – Corporate Controller filed a late Form 4 with respect to the acquisition of 5,000 shares and the payment of a tax liability associated with the vesting of stock incentive award by delivering to the Company 408 shares.

COMPENSATION DISCUSSION AND ANALYSIS

This compensation discussion and analysis, or CD&A, provides information about our compensation objectives and policies for the executives who served as our principal executive officer, our principal financial officer, each of the next three most highly compensated executive officers who were serving as executive officers on December 31, 2014, and one former executive officer who retired from our company in 2014, and is intended to place in perspective the information contained in the executive compensation tables that follow this discussion. This CD&A provides a general description of our compensation program and specific information about its various components.

Throughout this discussion, the following individuals are referred to as the "Named Executive Officers" or "NEOs" and are included in the Summary Compensation Table:

- C. Christopher Gaut—President, Chief Executive Officer and Chairman of the Board
- James W. Harris—Executive Vice President and Chief Financial Officer
- Prady Iyyanki Executive Vice President and Chief Operating Officer
- James L. McCulloch—Senior Vice President, General Counsel and Secretary
- Pablo Mercado Vice President, Corporate Strategy and Treasurer

Executive Summary

We have adopted an executive compensation program that is designed to align the interests of our executives with those of our stockholders and retain and motivate executives who serve our stockholders' interests. In addition to holding management accountable for accomplishing financial results, we insist on the highest standards of ethical conduct and operational safety, which we believe will position us for long-term success. Some of our business, compensation, and governance related highlights from 2014 include:

2014 Business Highlights

In furtherance of our strategic corporate plan, in 2014 we accomplished the following under the direction of management:

- Record annual revenue of \$1.7 billion for 2014, an 14% increase from 2013, with five of our six product lines increasing revenue as compared to 2013;
- Exceeded our overall operating income and working capital efficiency goals; and
- Generated record cash flow from operating activities of \$270.0 million and record free cash flow after capital expenditures, but before acquisitions, of \$218.9 million.

Free cash flow, a non-GAAP financial measure, is defined as net income, increased by non-cash charges included in net income (e.g., depreciation and amortization and deferred income taxes), increased or decreased by changes in net working capital, less capital expenditures for property and equipment net of proceeds from sale of property and equipment and other, plus the payment of contingent consideration included in operating activities. Management believes free cash flow is an important measure because it encompasses both profitability and capital management in evaluating results. A reconciliation of free cash flow, before acquisitions, to cash flow from operating activities is as follows (in millions):

| | Year ende | ed December 31, 2014 |
|--------------------------------------------------------|-----------|----------------------|
| Cash flow from operating activities | \$ | 270.0 |
| Capital expenditures for property and equipment | | (53.8) |
| Proceeds from sale of property and equipment and other | | 2.7 |
| Free cash flow, before acquisitions | \$ | 218.9 |
| | | |

2014 Compensation Highlights

With respect to our 2014 compensation programs, we took several key actions impacting our NEOs, including the following:

- Increased our NEO's base salaries by an average of 5.7% in February 2014 to align them with our peers. For our Chief Executive Officer, this was the first such increase in base salary since joining us in 2010;
- Established challenging 2014 cash incentive plan performance objectives; and
- Made cash incentive award payments to our executives ranging from 132% to 147% of target based on our exceeding the target amount of operating income following record annual revenue, and the threshold amount for working capital and safety.

2015 Compensation Philosophy

Although our compensation was below the median for our peers, following a dramatic decline in oil prices in the second half of 2014 we:

- Froze 2015 NEO compensation at 2014 levels; and
- Froze 2015 director compensation at 2014 levels.

Advisory Vote on Executive Compensation and Shareholder Outreach

At our 2014 annual meeting of stockholders, we received 83,761,491 votes in favor of our executive compensation program, 627,236 votes in opposition, and 1,894 abstentions, for total support of 99.3%. Our Nominating, Governance and Compensation Committee (the "Committee") believes this affirms stockholders' support of the Company's approach to executive compensation.

The Committee values stockholders' input on the design of our executive compensation program. The Committee also believes that our programs are structured to deliver pay that is commensurate with performance. Plan and performance-based equity awards can generate a range of payouts based on the attainment of established goals, thus holding management accountable for producing profitable growth and creating value for our stockholders.

Based upon the strong level of stockholder support for our programs expressed through our 2014 vote, and the views of our Committee on our current approach to executive compensation, we did not make any significant structural or philosophical changes to our programs this year.

Governance Highlights

Our pay practices emphasize good governance and market practice. To this end:

- *Performance-Based Compensation:* For 2014, approximately 59% of total Named Executive Officer pay was subject to achievement of specific performance criteria (our annual bonus program, stock options and performance based share awards).
- Perquisites: We do not provide any perquisites to our NEOs that are not also offered to all employees of the company.
- *Risk Assessment:* We conducted a comprehensive risk assessment of our compensation programs and believe that they are structured in a manner to motivate strong performance without encouraging excessive and unnecessary risk-taking. The details of this risk assessment can be found in the section of this proxy statement titled "—Other Practices, Policies and Guidelines Risk Assessment."

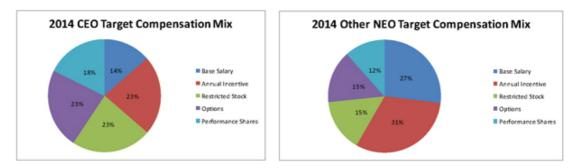


- *Stock Ownership Requirements:* Our board of directors has adopted a Stock Ownership Requirements Policy. The policy's requirements are designed to align the interests of our NEOs with those of our stockholders by ensuring that our NEOs have a meaningful financial stake in the company. As of January 1, 2015, all of our NEOs were in compliance with the requirements set forth in the policy.
- *Clawbacks:* Recoupment provisions are included in our non-equity incentive awards to our NEOs and executive officers of the company, which
 provide that such NEO incentive compensation is subject to clawback as may be required by the Dodd-Frank Wall Street Reform and Consumer
 Protection Act, or the Dodd-Frank Act, or any other SEC guidelines.
- Anti-Hedging/Pledging: We have an Insider Trading Policy that specifically prohibits directors, officers and employees, including our NEOs, from entering into any hedging type transactions in our stock or pledging our stock. We confirm on an annual basis that our officers and directors do not hold shares subject to a pledging arrangement and that they are not a party to contracts that are designed to hedge or offset a decrease in the value of the Company's securities they beneficially own.
- Independent Compensation Consultant: The Committee engages an independent advisor on topics related to board of director and executive compensation and annually requires formal certification from the advisor of its independence.

Key Components of our Compensation Philosophy

Our overall compensation philosophy is to provide competitive pay to our executives that rewards strong corporate performance. Our philosophy with respect to cash compensation is that target total cash should be at or near the market median. Base salaries will typically be set below the market median while our annual incentive award targets are designed to be above the market median. The result of this design is to provide our executives the opportunity to earn cash compensation at or near the market median in a year in which our performance has met our target goals. We believe that this philosophy provides a strong incentive for our executives to achieve our annual corporate goals.

In granting our annual equity awards, we consider the competitive market level for awards, as well as individual and corporate performance, when determining the appropriate amount of equity to grant to each NEO. We believe that long-term compensation should account for a significant portion of total compensation. Our objective is to continue to be a high growth, high performing oilfield products company and we therefore link a significant portion of our executives' compensation to the long-term interests of our stockholders. To enhance this strong link to our executives' total compensation potential, we granted performance-based shares using total stockholder return, or "TSR", as our measure. We anticipate that the capital accumulation opportunities resulting from our long-term grants will be at or above the market median and will represent a significant portion of total compensation to each NEO.



Overall, our compensation program is designed to pay our executives near the market median in a target performance year and reward them with higher than median total compensation in years of superior performance relative to both our internal performance metrics and our direct competitors. This compensation philosophy is intended to allow us to attract and retain executives who will be committed to our strategic corporate plan.

Elements of Our Executive Compensation Program

Our compensation and benefits programs consist of the following components:

| Elements | Objectives |
|----------------------------------------------------------------------------------------------------------------------------------------------------------------------------------------------------------------------------------------------------------------------|-------------------------------------------------------------------------------------------------------------------------------------------------------------------------------------------------------------------------------------------------------------------------------------------------|
| Base Salary A fixed annual cash salary paid to the executive | Provide a competitive fixed payment to the executive for their service, experience and skills - set at a reasonable level that allows us to attract and retain top talent |
| Annual Cash Incentive Opportunity The ability to earn a cash bonus, payable following the end of the year, based upon our achievement of established operating income, working capital efficiency and safety performance objectives set for the year | Align the compensation of executives with our annual financial and non- financial performance and achievement of operating income, working capital efficiency and safety performance objectives Reward the executive for achievement of company performance objectives for the year |
| Equity Grants (composed of three elements) | |
| <u>Performance Shares</u> vesting in the form of common stock based upon the achievement of relative TSR targets over a one, two, and three year performance period | Align the compensation of executives with our financial performance by linking the award directly to our stock price performance over the long-term relative to our peers |
| <u>Stock Options</u> vesting equally over four-years and granted with an exercise price equal to the fair market value of the common stock on the grant date | Provide strong retention value to retain executives in the service of our company over the long-term focusing on sustained delivery of favorable financial performance, which in turn should similarly impact stock price appreciation |
| Restricted Stock Units vesting equally over four-years | Reward for retention and increases in stock price over the long-term |
| Employee Benefits Includes medical coverage and retirement benefits | Provide benefits that are competitive and enable us to attract and retain top executive talent |

Compensation Methodology and Process

Role of Management in Setting Compensation

Our CEO is consulted in the Committee's determination of compensation matters related to the executive officers reporting directly to the CEO. Each year, the CEO makes recommendations to the Committee regarding such components as salary adjustments, target annual incentive opportunities and the value of long-term incentive awards. In making his recommendations, the CEO considers such components as experience level, individual performance, overall contribution to company performance and market data for similar positions. The Committee



takes the CEO's recommendations under advisement, but the Committee makes all final decisions regarding such individual compensation. Our CEO's compensation is reviewed and discussed by the Committee, which then makes recommendations regarding his compensation to the independent members of our board of directors, led by the Lead Independent Director. Our board of directors ultimately makes decisions regarding the CEO's compensation.

Our CEO attends Committee meetings as necessary. He is excused from any meeting when the Committee deems it advisable to meet in executive session or when the Committee meets to discuss items that would impact the CEO's compensation. The Committee may also consult other employees, including the remaining Named Executive Officers, when making compensation decisions, but the Committee is under no obligation to involve the Named Executive Officers in its decision-making process.

Role of the Compensation Committee in Setting Compensation

The Committee is, under its charter, responsible for designing, implementing and administering our executive compensation programs and, in doing so, the Committee is guided by the compensation philosophy stated above. Our 2014 Committee was composed of Messrs. McShane (Chairperson), Carrig, O'Toole and Raspino.

On an annual basis the Committee reviews and approves total compensation for our executive officers, and recommends CEO compensation to the independent members of our board of directors, through a process including:

- Selecting and engaging an external, independent consultant;
- Meeting separately from management with our independent consultant;
- Reviewing and selecting companies to be included in our peer group;
- Reviewing plans and related compensation programs for the presence of any risk elements;
- Reviewing market data on all major elements of executive compensation; and
- Reviewing performance results against operating plans and incentive plan targets.

A complete listing of our Committee's responsibilities is included in the Committee's charter, which is available for review on our corporate website at <u>www.f-e-t.com</u>.

Role of the Compensation Consultant in Setting Compensation

The Committee has engaged the services of Pearl Meyer & Partners, LLC ("PM&P") as its independent executive compensation consultant. PM&P operates exclusively as a compensation consultant and has more than twenty years of experience as an organization. Many of its senior consultants have experience of longer than thirty years. It serves a large number of companies and compensation committees in the energy industry, and as a result it maintains an extensive compensation database that it uses to supplement information obtained from publicly available sources. Certain of the Committee members have worked with representatives of PM&P in the past and value the firm's collective knowledge and capabilities, and its ability to develop compensation programs that incentivize executives and align performance with company strategies and stockholders' interests. The Committee selected PM&P on the basis of its reputation, capabilities and experience.

PM&P's current role is to advise the Committee on matters relating to executive compensation to help guide, develop and implement our executive compensation programs. PM&P reports directly to the Committee and any requests management may have of PM&P throughout the course of its engagement must be approved by the Committee before any work is undertaken. PM&P may perform work for Forum outside of the scope of its engagement by the Committee, but the Committee reviews and approves all such assignments to ensure that the independence of its compensation consultant is not compromised. The Committee regularly reviews the services provided by its outside consultants and believes that PM&P is independent in providing executive compensation consulting services. The Committee most recently conducted a review of its relationship with PM&P in 2014 and determined that PM&P's work for the Committee did not raise any conflicts of interest, consistent with the guidance provided under the Dodd-Frank Act, and by the SEC and the NYSE. In making this determination, the Committee noted that during 2014:

PM&P did not provide any services to the Company or management other than services requested by or with the approval of the Committee, and its services were limited to executive and director compensation consulting;



- The Committee meets regularly in executive session with PM&P outside the presence of management;
- PM&P maintains a conflicts policy, which was provided to the Committee with specific policies and procedures designed to ensure independence;
- Fees paid to PM&P by Forum during 2014 were less than 1% of PM&P's total revenue;
- None of the PM&P consultants working on matters with us had any business or personal relationship with Committee members (other than in connection with working on matters with us);
- None of the PM&P consultants working on matters with us (or any consultants at PM&P) had any business or personal relationship with any of
 our executive officers; and
- None of the PM&P consultants working on matters with us own shares of our common stock.

The Committee continues to monitor the independence of its compensation consultant on a periodic basis.

Comparator Compensation Peer Group

We have developed a comparator compensation peer group, which is composed of specific peer companies within the energy industry. Our peer group was developed with the assistance of PM&P and is used to analyze our NEO compensation levels and overall program design. This compensation peer group is used to determine direct market levels of the main elements of executive compensation (base salary, annual incentives, long-term incentives, as well as total direct compensation). The peer group is also used to gauge industry practices regarding the structure and mechanics of annual and long-term incentive plans, employment agreements, severance and change in control policies and employee benefits. The composition of the peer group is reviewed by the Committee on an annual basis to ensure that we have and maintain an appropriate group of comparator companies. In connection with its annual review, in 2014 the Committee determined to remove Robbins & Myers Inc. from the peer group due to its announced acquisition in 2014.

Criteria for selecting peer companies for compensation benchmarking is based on a number of factors. The peer companies selected should reflect an optimum mix of the criteria listed below in their relative order of importance:

Competitive market:

- Competing Talent—companies with executive talent similar to that valued by us;
- Direct Competitors—companies in the same or similar industry sector for products or services; and
- Competing Industry—companies in the same general industry sector having similar talent pools.

Size and demographics:

- Firms with competitive posture that are generally similar in revenue or market cap size and whose median revenue for the group approximates our revenue;
- Firms with a competitive posture and comparable area of operations;
- Firms in the same or similar competitive posture that experience similar market cycles; and
- Firms that serve the same sector of the industry.

The Committee, based on PM&P's analysis and our internal analysis, determined to use the following peer group of 14 companies to evaluate and compare our compensation practices in 2014:

| Ticker | 2014 Compensation Peer Companies | Primary SIC Description |
|--------|----------------------------------|-------------------------------|
| ATW | Atwood Oceanics Inc. | Drilling Oil & Gas Wells |
| BAS | Basic Energy Services Inc. | Oil & Gas Field Services, Nec |
| BRS | Bristow Group Inc. | Air Transport, Nonscheduled |
| CLB | Core Laboratories NV | Oil & Gas Field Services, Nec |
| DRC | Dresser-Rand Group Inc. | Engines & Turbines |
| HLX | Helix Energy Solutions Group Inc | Oil & Gas Field Services, Nec |
| KEG | Key Energy Services Inc. | Drilling Oil & Gas Wells |
| OII | Oceaneering International Inc. | Oil & Gas Field Services, Nec |
| OIS | Oil States International Inc. | Oil & Gas Field Machy, Equip |
| PKD | Parker Drilling Company | Drilling Oil & Gas Wells |
| PTEN | Patterson-UTI Energy Inc. | Drilling Oil & Gas Wells |
| RDC | Rowan Companies plc | Drilling Oil & Gas Wells |
| СКН | SEACOR Holdings Inc | Deep Sea Frn Trans-Freight |
| TDW | Tidewater Inc. | Water Transportation |

| Componention Deer Crown | 25th Percentile | \$1,459.3 | |
|-------------------------------------------------------------|-----------------------------|-----------|--|
| Compensation Peer Group Revenue Summary (\$ millions) | Median | \$1,819.6 | |
| | Average | \$2,548.4 | |
| | 75 th Percentile | \$3,041.0 | |
| Forum 2014 Revenue (\$ millions) | 47th Percentile | \$1,739.7 | |

Performance Peer Group

We have also developed a performance peer group with the assistance of PM&P. The performance peer group is only used to determine payouts for our performance share awards by measuring our TSR relative to that of the performance peer group. The composition of the performance peer group is also reviewed by the Committee on an annual basis to ensure that we have and maintain an appropriate group of companies. See "—Performance Shares" below for a description of performance award payouts.

The performance peer selections were primarily based on who we believe are our most direct competitors - those companies who are in the same industry sector and compete with us in regards to the products or services we offer. Given that the Philadelphia Stock Exchange Oil Service Sector is designed to track the performance of the overall oilfield services sector, the Committee believes it is a useful measure of the company's performance.

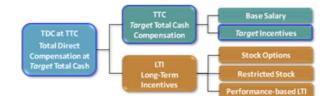
| Ticker | 2014 Performance Peer Companies | Primary SIC Description |
|---------|------------------------------------------------|----------------------------------|
| CAM | Cameron International Corp | Oil & Gas Field Machinery, Equip |
| DRC | Dresser-Rand Group Inc. | Engines & Turbines |
| DRQ | Dril-Quip Inc. | Oil & Gas Field Machinery, Equip |
| EXH | Exterran Holdings Inc. | Oil & Gas Field Machinery, Equip |
| FTI | FMC Technologies Inc. | Oil & Gas Field Machinery, Equip |
| HTG:LON | Hunting plc | N/A |
| NOV | National Oilwell Varco Inc. | Oil & Gas Field Machinery, Equip |
| OII | Oceaneering International Inc. | Oil & Gas Field Services |
| OSX | Philadelphia Stock Exchange Oil Service Sector | N/A |



Role of Market Data

PM&P uses compensation data gathered from the compensation peer group as well as supplemental data from published market surveys to benchmark our executive compensation. The supplemental survey data allow the Committee to consider compensation levels through the broader energy industry compared to the oilfield services industry focused data of the peer group. Survey data also provide market norms for executive positions, which may not be reported as named executive officers in the peer group data.

Our review of market data focuses on the main elements of executive compensation: base salary, annual incentive opportunity, long-term compensation, and total direct compensation. The graphic below defines the data we consider:



We review both target and actual compensation paid, but our primary focus is on target because we want to provide our executives with the opportunity to earn competitive levels of compensation. How our plans ultimately pay out is contingent upon management's performance.

The Committee periodically commissions PM&P to conduct a market-based compensation study. The most recent study used in connection with the determination of total compensation in 2014 was completed in November 2013 and reviewed again in February 2014. That study indicated that our NEO base salaries, target total cash and target total direct compensation are on average below the market median.

Elements of Compensation for Our Named Executive Officers

Base Salary

Base salary is the fixed annual compensation we pay to each Named Executive Officer for performing specific job responsibilities and is based on the executive's experience and requisite skills. It represents the minimum income a Named Executive Officer may receive in any year. Base salaries are determined for each Named Executive Officer based on the executive's position and responsibility. We review the base salaries for each Named Executive Officer annually as well as at the time of any promotion or significant change in job responsibilities. In connection with each review, we also consider individual and company performance over the course of that year. The employment agreements we maintain with the Named Executive Officers (described in greater detail below) provide that base salaries will generally not be reduced during the annual review unless the decrease is in connection with a similar reduction applicable to all of our executive officers, and if so, the decrease could be a reduction of up to 10% of the executive's base salary.

The table below shows base pay amounts for each Named Executive Officer:

| Executive | 2013 Salary | 2014 Salary | Change | 2015 Salary | Change |
|---------------------|-------------|-------------|--------|-------------|--------|
| C. Christopher Gaut | 625,000 | 675,000 | +8.0% | 675,000 | 0.0% |
| James W. Harris | 368,550 | 399,877 | +8.5% | 399,877 | 0.0% |
| Prady Iyyanki | N/A | 475,000 (1) | N/A | 475,000 | 0.0% |
| James L. McCulloch | 333,320 | 346,653 | +4.0% | 346,653 | 0.0% |
| Pablo Mercado | 261,170 | 282,064 | +8.0% | 282,064 | 0.0% |

(1) Mr. Iyyanki's employment with us began on January 13, 2014. The amount shown reflects his annualized salary and has not been prorated.

²⁵

Bonuses and Annual Incentive Awards

Our annual incentive awards are formulaic and performance based. The payout potential at each level of our plan is expressed as a percentage of an executive's base salary as set forth in the table below. Each year the Committee reviews bonus targets as well as target and actual total cash compensation paid to the named executive officers of our peer group to gauge the competitive level of our targets and ultimate payouts. Below we describe our annual incentive plan which was effective in 2014.

Management Incentive Plan

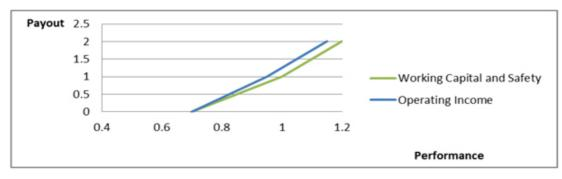
Our Management Incentive Plan (the "MIP") for 2014 was designed to incentivize and reward key executives who had a significant impact on our achievement of overall corporate performance goals. The Committee approved NEO participants and their target bonus levels for the MIP and will continue to do so in future years.

The following table sets out our target and maximum bonus levels for 2014 for our NEOs and Mr. Brooks who retired as an executive officer in 2014, expressed as a percentage of annual base salary:

| Executive | Target bonus (% of base) | Maximum bonus (% of base) |
|---------------------|-----------------------------|------------------------------|
| C. Christopher Gaut | 125% | 250% |
| James W. Harris | 80% | 160% |
| Prady Iyyanki | 100% | 200% |
| James L. McCulloch | 80% | 160% |
| Pablo Mercado | 50% | 100% |
| Wendell R. Brooks | 100% | 200% |

2014 MIP Payout Curve

The MIP has a built-in threshold such that zero bonus is paid if we achieve anything less than the entry level of the established performance goals for the year. When actual performance is greater than the target performance level in an amount set forth in the MIP, referred to as "over-achievement," the participant is eligible to receive the maximum bonus in the above table, an amount of up to two times (2X) the target award. The following graph summarizes the payout of the established performance goals.



MIP Performance Metrics

As was the case in 2013, performance for the 2014 MIP was measured in terms of operating income, working capital efficiency and safety performance. These metrics were chosen because the Committee concluded that using operating income and working capital as measures aligns the interests of the executives with those of stockholders and because safety is an overriding value of our company. The weightings for the three metrics in 2014 were as follows:

| Performance Measure | Weighting |
|----------------------------|-----------|
| Operating Income | 70% |
| Working Capital Efficiency | 20% |
| Safety Performance | 10% |

Operating Income and Working Capital Efficiency

The operating income and working capital measures were derived from the 2014 financial plan set by our board of directors, adjusted for acquisitions during the year. Working capital efficiency is calculated by dividing the average of net working capital at the end of each month (including the beginning of the year) by the actual revenue for the year.

Safety Performance

The safety measure was based on the Total Recordable Incident Rate ("TRIR"), which is a measure of the recordable workplace injuries that occur during the year, calculated by multiplying the number of recordable injuries in a calendar year by 200,000 (100 employees working 2,000 hours per year), and dividing this value by the total man-hours actually worked in the year. The safety measures were designed to incentivize improvements in TRIR for the company as a whole, for each product line and, with respect to Mr. Brooks, the P&I Division. As a result, the safety measure for Messrs. Gaut, Harris, Iyyanki, McCulloch and Mercado is based on the company's consolidated TRIR safety performance, and that of the P&I Division's consolidated performance with respect to Mr. Brooks.

The targets for each product line were established with reference to past safety performance and the average TRIR for the oil and gas manufacturing industry, as reported in 2010 by the U.S. Department of Labor. Threshold and over-achievement levels were set at points recommended by management to create stretch goals while at the same time maintaining the incentive of each product line throughout the year, and not as percentages of target TRIR.

2014 MIP Payout

Our 2014 MIP payout to our NEOs and Mr. Brooks, who retired in 2014, ranged from approximately 132% to 147% of target. The table below sets forth the operating income targets and actual achievements for 2014:

| | Operating Income | | | | | |
|---------------------|-----------------------------------------|------------------------------------------------------|----------------------|-----------------------------------------|-----------------------------------------------------|----------------------|
| Executive | Target Performance (\$ thousands) | Corporate Actual Performance (\$ thousands) | Bonus Earned (\$) | Target Performance (\$ thousands) | Division Actual Performance (\$ thousands) | Bonus Earned (\$) |
| C. Christopher Gaut | 258,105 | 274,836 | 772,478 | _ | _ | — |
| James W. Harris | 258,105 | 274,836 | 292,880 | — | _ | — |
| Prady Iyyanki | 258,105 | 274,836 | 420,579 | _ | | |
| James L. McCulloch | 258,105 | 274,836 | 253,897 | _ | | _ |
| Pablo Mercado | 258,105 | 274,836 | 129,119 | | | |
| Wendell R. Brooks | 258,105 | 274,836 | 183,106 | 95,022 | 112,626 | 263,200 |

The table below sets forth the working capital efficiency targets and actual achievements for 2014:

| | | Working Capital Efficiency | | | | | |
|---------------------|-----------------------|------------------------------------|----------------------|-----------------------|-----------------------------------|----------------------|--|
| Executive | Target Performance | Corporate Actual Performance | Bonus Earned (\$) | Target Performance | Division Actual Performance | Bonus Earned (\$) | |
| C. Christopher Gaut | 31.0 | 29.7 | 256,500 | | | _ | |
| James W. Harris | 31.0 | 29.7 | 97,250 | | | | |
| Prady Iyyanki | 31.0 | 29.7 | 139,653 | | | _ | |
| James L. McCulloch | 31.0 | 29.7 | 84,306 | | | — | |
| Pablo Mercado | 31.0 | 29.7 | 42,874 | | | | |
| Wendell R. Brooks | | | | 30.0 | 29.4 | 99,200 | |

The table below sets forth the safety targets and actual achievements for 2014:

| | Safety (TRIR) Corporate Target Actual Bonus Perfor- Perfor- Earned | | | Target Perfor- | Division Actual Perfor- | Bonus Earned |
|---------------------|-----------------------------------------------------------------------------|-------|--------|-------------------|-------------------------------|-----------------|
| Executive | mance | mance | (\$) | mance | mance | (\$) |
| C. Christopher Gaut | 1.68 | 1.68 | 84,375 | | | |
| James W. Harris | 1.68 | 1.68 | 31,990 | | | |
| Prady Iyyanki | 1.68 | 1.68 | 45,938 | _ | _ | _ |
| James L. McCulloch | 1.68 | 1.68 | 27,732 | _ | | |
| Pablo Mercado | 1.68 | 1.68 | 14,103 | _ | _ | |
| Wendell R. Brooks | _ | _ | _ | 1.65 | 1.60 | 43,032 |

In accordance with the terms of the MIP, each performance measure is adjusted as necessary for acquisitions consummated during the year. Based on the MIP measures for each executive, financial and safety performance resulted in the payments set forth above, and no discretionary adjustments were made thereto by the Committee.

Awards under our MIP with respect to 2014 were determined following an analysis of our financial results for the 2014 year. The Committee recommended the MIP bonus payout for 2014 for Mr. Gaut to the independent, non-employee, outside directors of the board of directors, who approved the payment, and approved the payout for each of our other Named Executive Officers in February 2015. Actual MIP payments are greater than target levels because our actual performance for the measures used under the MIP for 2014 were equal to or better than the targets set by the Committee and our board of directors.

| Executive | MIP Target (\$) | MIP Payment (\$) | MIP Payment as % of Target | 2014 Payment as % of Base Salary (1) |
|---------------------|--------------------|---------------------|-------------------------------|--------------------------------------|
| C. Christopher Gaut | 843,750 | 1,113,353 | 132% | 165% |
| James W. Harris | 319,902 | 422,120 | 132% | 106% |
| Prady Iyyanki | 459,384 (2) | 606,170 | 132% | 128% |
| James L. McCulloch | 277,322 | 365,935 | 132% | 106% |
| Pablo Mercado | 141,032 | 186,096 | 132% | 66% |
| Wendell R. Brooks | 400,000 | 588,538 | 147% | 147% |

Percentage calculated based on 2014 salary approved by the Committee or board of directors, as applicable, in effect as of December 31, 2014.
 In accordance with the MIP, individuals determined to be eligible as a participant in the MIP effective as of any date after January 1 of the MIP period are eligible to participate on a

prorated basis. Mr. Iyyanki's participation in the MIP is prorated from January 13, 2014, the commencement date of his employment with us.

2015 Management Incentive Plan

Our 2015 plan will maintain the same metrics as in 2014, and will add a new metric, Personal Objectives. The Personal Objectives metric has been incorporated into the 2015 plan to encourage an increased focus on each participant's impact on our overall objectives, including maximizing shareholder return. Goals will be established based on factors including job responsibilities, location and special projects. The Personal Objectives incentive payout for each NEO will be based upon the achievement of his goals as determined by the Chief Executive Officer and Committee, or the board of directors, as applicable. The weightings for the four metrics in 2015 are as follows:

| Performance Measure | Weighting |
|----------------------------|-----------|
| Operating Income | 50% |
| Working Capital Efficiency | 20% |
| Safety Performance | 10% |
| Personal Objectives | 20% |

The following table sets out our NEO target and maximum bonus levels for 2015, expressed as a percentage of annual base salary:

| Executive | Target bonus (% of base) | Maximum bonus (% of base) |
|---------------------|-----------------------------|------------------------------|
| C. Christopher Gaut | 125% | 250% |
| James W. Harris | 80% | 160% |
| Prady Iyyanki | 100% | 200% |
| James L. McCulloch | 80% | 160% |
| Pablo Mercado | 50% | 100% |

Long-Term Equity Based Incentives

We believe that long-term equity awards are the strongest link between executive pay and stockholder interests and, therefore, they represent a significant portion of our NEO total compensation. Long-term equity awards are granted pursuant to the Forum Energy Technologies, Inc. 2010 Stock Incentive Plan (the "2010 Plan"). Options are inherently performance based and we believe provide a strong link between our executives' and stockholders' long-term interests. We may grant restricted stock units for competitive purposes and to balance the compensation risk associated with options and to provide value in equity which is tied to retention by placing a vesting requirement on the restricted stock unit grants. Another reason we may grant restricted stock units is to conserve our share pool. Fewer full value shares are required to deliver a targeted equity value than would be required if the grant were made in options alone. We include performance based awards in the mix of equity granted to our NEOs. We established that the percentages of each year's grant will be made up one-third each of stock options, restricted stock units and performance based shares as a balanced approach, which considers the motivation of our executives, the interests of our stockholders, as well as the common practice within our peer group.

| LTI Vehicle | Performance Measure | Vesting | Percentage |
|------------------------------------|-------------------------------------------|----------------------------------------------|------------|
| Stock Options | Final value varies with stock price | 25% annually for four years | 33% |
| Time-Vested Restricted Stock Units | Final value varies with stock price | 25% annually for four years | 33% |
| | Shares earned subject to Company TSR | One-third of each award vests after the one, | |
| Performance Shares | performance relative to peer group over a | two and three year performance periods | 33% |
| | one, two, and three year period | | |

| Long Term Incentive Award Program Terms Award Cycle & Timing | | | | | |
|-----------------------------------------------------------------|-------------------------------|-----------------|-----------------|-----------------|-----------------|
| Fiscal Year | Equity Granted | February 2015 | February 2016 | February 2017 | February 2018 |
| | 2014 | 2014 | | | |
| | Performance Share | Performance | | | |
| | Award | Share Award | | | |
| | | Earned 33 1/3 | | | |
| | | | 2014 | | |
| | | | Performance | | |
| | | | Share Award | | |
| | | | Earned 33 1/3 | | |
| 2014 | | | | 2014 | |
| 2014 | | | | Performance | |
| | | | | Share Award | |
| | | | | Earned 33 1/3 | |
| | 2014 Time-Vested | 2014 Restricted | 2014 Restricted | 2014 Restricted | 2014 Restricted |
| | Restricted Stock Units | Stock Units | Stock Units | Stock Units | Stock Units |
| | | 25% Vested | 25% Vested | 25% Vested | 25% Vested |
| | 2014 Time-Vested | 2014 Stock | 2014Stock | 2014 Stock | 2014 Stock |
| | Stock Options | Options | Options | Options | Options |
| | | 25% Vested | 25% Vested | 25% Vested | 25% Vested |

Performance Shares

Performance shares provide an additional incentive to our NEOs. Performance share payout will be calculated at the end of each year over a three year period based on TSR relative to our performance peer group. The table below shows the award multipliers applied to our target based upon relative TSR performance. We started the 2014 performance cycle with nine peer companies, and there are currently nine peer companies. The table below shows the impact on payout multipliers as peers are removed from the group. Please see the "—Performance Peer Group" section above for a description of our performance peer group.

| Rank Against | Award Multiplier | | Award Multiplier | Award Multiplier |
|--------------|------------------|------------|------------------|------------------|
| Peers | (9 peers) | Percentile | (8 peers) | (7 peers) |
| 1 | 2.00 | 100% | 2.00 | 2.00 |
| 2 | 1.75 | 90% | 1.75 | 1.75 |
| 3 | 1.50 | 80% | 1.50 | 1.50 |
| 4 | 1.25 | 70% | 1.25 | 1.25 |
| 5 | 1.00 | 60% | 1.00 | 1.00 |
| 6 | 1.00 | 50% | 0.75 | 0.75 |
| 7 | 0.75 | 40% | 0.50 | 0.50 |
| 8 | 0.50 | 30% | 0.25 | |
| 9 | 0.25 | 10% | 0.00 |] |
| 10 | 0.00 | 0% | | - |

The resulting multipliers shown above, and ultimate number of shares delivered to our NEOs, are determined at the conclusion of each year in the three-year performance period. The first measurement will be the one-year relative TSR, the second measurement will be cumulative two-year TSR, and the third measurement will be the cumulative three-year TSR relative to the performance peer group.

2014 Awards

Our Committee, and our board of directors in respect of Mr. Gaut, granted equity-based compensation awards in February 2014 to each of the Named Executive Officers.

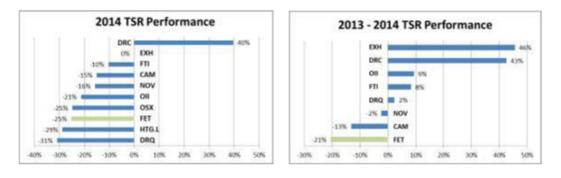
| Executive | Stock Option Awards | Restricted Stock Unit Awards | Performance Share Awards ¹ | Grant Date Value (\$) |
|---------------------|------------------------|---------------------------------|------------------------------------------|--------------------------|
| C. Christopher Gaut | 132,851 | 41,729 | 41,729 | 3,375,028 |
| James W. Harris | 35,427 | 11,128 | 11,128 | 900,022 |
| Prady Iyyanki | 47,236 | 14,837 | 14,837 | 1,200,012 |
| James L. McCulloch | 25,587 | 8,037 | 8,037 | 650,029 |
| Pablo G. Mercado | 14,959 | 4,699 | 4,699 | 380,045 |

(1) Reflects shares which will be earned at target. Payout of shares varies from 0% of target award if relative TSR performance does not meet threshold and up to 200% of target award if relative performance is at the maximum level.

Our equity-based compensation awards granted in February 2014 were approximately equal to the median as compared to our compensation peer group. We do not time the release of material nonpublic information for the purpose of affecting the value of executive compensation, and we do not grant options with a grant date prior to the date of Committee approval of the grant.

Update on Performance Awards

Our 2014 TSR and 2013 through 2014 TSR was -25% and -21%, respectively, which ranked 9th and 8th in our applicable performance peer groups (shown below). This performance resulted in the application of a 0.00x multiplier to our target on the second one-third tranche of the 2013 performance award and 0.50x multiplier for the first one-third tranche of the 2014 performance award.



2015 Awards

Our Committee, and our board of directors in respect of Mr. Gaut, granted equity-based compensation awards in February 2015. The table below summarizes the amount of such grants to each Named Executive Officer.

| Executive | Stock Option Awards | Restricted Stock Unit Awards | Performance Share Awards (1) | Grant Date Value (\$) |
|---------------------|------------------------|---------------------------------|---------------------------------|--------------------------|
| C. Christopher Gaut | 170,710 | 60,220 | 60,220 | 3,374,798 |
| James W. Harris | 45,520 | 16,060 | 16,060 | 899,978 |
| Prady Iyyanki | 60,700 | 21,410 | 21,410 | 1,199,891 |
| James L. McCulloch | 32,880 | 11,600 | 11,600 | 650,055 |
| Pablo Mercado | 19,220 | 6,780 | 6,780 | 379,961 |

(1) The number of performance share awards disclosed in this column assumes that the performance share award grant is paid out at the target level of performance in our common stock. Payout of shares varies from 0% of target award if relative TSR performance does not meet threshold up to 200% of target award.

Our equity-based compensation awards granted in February 2015 were approximately at the market median as compared to our compensation peer group and maintained the same mix and structure as our 2014 awards. Our performance peer group, which will be used to determine payout levels for our 2015 performance based awards, was changed slightly from the 2014 group. The use of Externa Holdings Inc. as a performance peer was modified to reflect its proposed spin-off of certain assets and Dresser-Rand Group Inc. was removed from the peer group due to its pending acquisition.

| Ticker | 2015 Performance Peer Companies | Primary SIC Description |
|---------|-----------------------------------------|----------------------------------|
| CAM | Cameron International Corp | Oil & Gas Field Machinery, Equip |
| DRQ | Dril-Quip Inc. | Oil & Gas Field Machinery, Equip |
| EXH (1) | Exterran Holdings Inc. | Oil & Gas Field Machinery, Equip |
| FTI | FMC Technologies Inc. | Oil & Gas Field Machinery, Equip |
| HTG.L | Hunting plc | Oil & Gas Field Machinery, Equip |
| NOV | National Oilwell Varco Inc. | Oil & Gas Field Machinery, Equip |
| OII | Oceaneering International Inc. | Oil & Gas Field Services |
| ^OSX | Philadelphia Stock Exchange Oil Service | Oilfield Services Index |
| | Sector | |

(1) The Committee adopted Externa Holdings Inc. as a peer to the extent that its proposed spinoff of assets is not completed during 2015. To the extent that its proposed spin-off is completed during 2015, a weighted average of Externa Holdings Inc.'s and the newly formed spin-off's performance will be used for the purpose of measuring TSR.

Employee Benefits

Our 401(k) Plan is designed to allow all employees, including the participating Named Executive Officers, to contribute on a pre-tax or Roth after-tax basis. Each participant may elect to contribute up to 75% of his compensation to the 401(k) Plan as pre-tax or Roth after-tax contributions (but limited by the statutory maximum of \$18,000 for 2015). Additionally, participants age 50 years and older may make a "catch-up contribution" to the 401(k) Plan each year up to an amount set by statute (\$5,500 for 2015). During 2014 we matched 100% of participant contributions up to 3% of compensation, and 50% of any additional contributions up to 5% of compensation, for a total potential matching contribution of 4% of compensation. In March 2015, following a decline in oil prices in the second half of 2014 and first quarter 2015, we suspended our 401(k) matching contribution program. We believe the program's suspension is in our stockholders' best interests given current market conditions and serves to preserve cash flow for potential investment opportunities.

We have the discretion to provide a profit sharing contribution to each participant depending on our company's performance for the applicable year. Due to statutory limits on the amounts contributed to qualified plans, our Named Executive Officers generally did not receive the full potential matching contribution under the 401(k) Plan in 2014.

We also provide medical, dental and vision coverage to all of our full-time employees, as well as basic life and disability coverage.

Other Practices, Policies and Guidelines

Perquisites

We do not provide for any perquisites or any other personal benefits for our executive officers that are not available to other employees.

Clawbacks

Payments made under our non-equity incentive plan are subject to a clawback to the extent necessary to comply with the requirements of the Dodd-Frank Act or any other SEC guidelines.

Risk Assessment

Our board of directors has reviewed our compensation policies as generally applicable to our employees and believes that our policies do not encourage excessive and unnecessary risk-taking, and that the level of risk that they do encourage is not reasonably likely to have a material adverse effect on us. In the future, the Committee will perform this assessment annually and if a likelihood of a material risk exists, it will enlist additional resources for a full assessment.

Our compensation philosophy and culture support the use of base salary, certain performance-based compensation and benefit plans that are generally uniform in design and operation throughout our organization and with all levels of employees. These compensation policies and practices are centrally designed and administered, and are substantially identical between our business segments. In addition, the following specific factors, in particular, reduce the likelihood of excessive risk-taking:

- Our overall compensation levels are competitive with the market;
- Our compensation mix is balanced among (i) fixed components like salary and benefits, (ii) annual incentives that reward our overall financial performance and safety and (iii) long-term incentives to more closely tie executive compensation to stockholder interests and provide for it to be at-risk based on performance;
- We intend to always have a strategic long-term plan;
- Our annual corporate goals will be established with specific consideration given to behavioral risk;
- We design our compensation plans so that no material risks are created between or across product lines;

- We seek to implement appropriate performance measures each year, whether absolute or relative;
- We have established maximum payouts to cap any performance incentives in place; and
- We have clawback provisions built into our non-equity incentive plan.

In summary, although a portion of the compensation provided to Named Executive Officers is based on our overall performance or division performance, we believe our compensation programs do not encourage excessive and unnecessary risk-taking by executive officers (or other employees) because these programs are designed to encourage employees to remain focused on both our short-term and long-term operational and financial goals. We set performance goals that we believe are reasonable in light of our past performance and market conditions.

Executive Stock Ownership Requirements

To further align the interests of our NEOs with the long-term interests of stockholders, our board of directors adopted a Stock Ownership Requirements Policy which requires our executive officers to own shares equal to specified amounts of our common stock, set at a multiple of the officers' base annual salary in effect as of January 1 of each applicable year. Targets are based on the following multiples of base salary:

| Officer | Multiple |
|----------------------------------|----------|
| CEO | 6x |
| Executive Vice Presidents | 4x |
| Corporate Senior Vice Presidents | 3x |
| Other Section 16 Officers | 2x |

NEOs are expected to reach this level of target ownership within five years of becoming subject to the policy, three years of a promotion to a higher target multiple or February 21, 2018, whichever is later. Actual shares of stock, restricted stock, restricted stock units (including deferred stock units) and earned but unvested performance shares may be counted in satisfying the stock ownership guidelines. Shares issuable upon exercise of unexercised stock options are not counted. The Committee intends to annually assess the policy and our NEO's ownership relative to the policy and make recommendations to our board of directors as appropriate. As of January 1, 2015, each of our NEOs was in compliance with the requirements set forth under the policy.

Employment Agreements

We entered into employment agreements with each of Messrs. Gaut and Harris, effective August 2, 2010. We entered into employment agreements with Messrs. McCulloch and Iyyanki effective October 25, 2010 and January 13, 2014, respectively. Mr. Mercado is not a party to an employment agreement with us. During 2012 we amended Messrs. Gaut, Harris and McCulloch's employment agreements to provide certain excise tax protections in the event of a change of control. These excise tax gross-up provisions expired on December 31, 2014 and we no longer include excise tax gross-up provisions in employment agreements with our Named Executive Officers.

The employment agreements currently in effect set forth the manner by which the employment relationship may be extended or terminated, the compensation and benefits that we provide during the term of employment and the obligations each party has in the event of termination of the officer's employment. We believe that severance protections, particularly in the context of a change in control transaction, play a critical role in attracting and retaining key executive officers. Providing this type of protection is common in the oilfield services industry. In addition, these benefits serve our interests by promoting a continuity of management and aligning management's interests with those of our stockholders in the context of an actual or threatened change in control transaction.

Other material terms of these agreements are set forth below under "Executive Compensation." The severance provisions within the employment agreements are set forth in detail in "Executive Compensation — Potential payments upon termination and change in control" below. A summary of Mr. Brook's retirement agreement is set forth in detail in "Executive Compensation — Employment Agreements — Brooks Retirement."

Nonqualified Deferred Compensation Plan

In 2013, we adopted a non-qualified deferred compensation plan that permits eligible participants, including our NEOs, to make contributions (and to receive matching contributions) in excess of the Internal Revenue Code limitations. The plan was adopted in consultation with PM&P, which advised the Committee that such a plan was a competitive practice. In February 2015 and in light of the suspension of the Company's 401(k) matching program, the Committee determined it was appropriate to suspend matching contributions on participant deferrals under the deferred compensation plan.

The plan provides that an officer may defer up to 50% of his base compensation and all or any portion of his bonus. All deferred amounts are credited with earnings through the date paid.

Each NEO is 100% vested in all matching contributions as a result of having satisfied the service requirements. Benefits under the plan are paid at the participant's election upon termination of employment in a cash lump sum or in annual installments over a period not longer than five years. The Committee is responsible for administering this plan. In addition to those employees designated by the plan, our CEO is permitted to designate additional employees who may participate in this plan.

Upon a "change of control" within the meaning of the 2010 Plan, all account balances will be fully vested.

Employee Stock Purchase Plan

In 2013, we adopted an employee stock purchase plan, which provides our eligible employees, including our Named Executive Officers, an option to purchase our common stock through payroll deductions and is designed to comply with Section 423 of the Internal Revenue Code. Generally, the purchase price is equal to 85% (or such other percentage that is not lower than 85% as designated by the Committee prior to the commencement of an offering period) of the market price of common stock on one of the following dates: (i) the offering date, (ii) the purchase date or (iii) the offering date or the purchase date, whichever is lower, as designated by the Committee from time to time. Offering periods generally consist of six-month periods, or such other periods as may be determined from time to time by the Committee. Employees will be limited to a maximum payroll deduction of up to 30% of eligible compensation and may not purchase more than \$12,500 in shares each offering period.

Accounting and Tax Considerations

Under Section 162(m) of the Internal Revenue Code, a limitation was placed on tax deductions of any publicly-held corporation for individual compensation to certain executives of such corporation exceeding \$1,000,000 in any taxable year, unless the compensation is performance-based. An exception applies to this deductibility limitation for a limited period of time in the case of companies that become publicly-traded.

We reserve the right to use our judgment to authorize compensation payments that do not comply with the exemptions in Section 162(m) when we believe that such payments are appropriate and in the best interest of the stockholders, after taking into consideration changing business conditions or the executive's individual performance and/or changes in specific job duties and responsibilities.

If an executive is entitled to nonqualified deferred compensation benefits that are subject to Section 409A of the Internal Revenue Code, and such compensation does not comply with Section 409A, then the benefits are taxable in the first year they are not subject to a substantial risk of forfeiture and are subject to certain additional adverse tax consequences. We intend to design such arrangements to comply with (or be exempt from) Section 409A to the extent that the design is also appropriate for our business goals with respect to that arrangement.

All equity awards to our employees, including executive officers, and to our directors will be granted and reflected in our consolidated financial statements, based upon the applicable accounting guidance, at fair market value on the grant date in accordance with FASB Accounting Standards Codification, Topic 718, "Compensation—Stock compensation."

NOMINATING, GOVERNANCE & COMPENSATION COMMITTEE REPORT

The Nominating, Governance & Compensation Committee has reviewed and discussed with Forum's management the Compensation Discussion and Analysis included in this proxy statement. Based on that review and discussion, the Committee has recommended to the board of directors that the Compensation Discussion and Analysis be included in this proxy statement.

Respectfully submitted,

Michael McShane, *Chairperson* John A. Carrig Terence M. O'Toole Louis A. Raspino

EXECUTIVE COMPENSATION

The following tables provide information regarding the compensation awarded to or earned during the 2012, 2013 and 2014 fiscal years by our principal executive officer, principal financial officer, each of the next three most highly compensated executive officers who were serving as executive officers on December 31, 2014 and one former executive officer who retired from our company in 2014. The tables following the summary compensation table provide additional detail with respect to grants of plan-based awards, the value of outstanding equity awards as of December 31, 2014, the value of options exercised and stock awards that vested during 2014, deferred compensation and estimates of changes in post-employment benefits.

Summary compensation table

| Name and Principal Position | Year | Salary (1) (\$) | Bonus (\$) | Performance Share Awards (2) (\$)(A) | Restricted Stock / Restricted Stock Unit Awards (3) (\$) (B) | Stock Awards (4) (\$) (A+B) | Option Awards (3) (\$) | Non-Equity Incentive Plan <u>Comp (1)(5) (\$)</u> | All Other Comp (6) (\$) | Total (\$) |
|----------------------------------------------------------------------|------|--------------------|---------------|-----------------------------------------------|-----------------------------------------------------------------------------|--------------------------------------|------------------------------|---------------------------------------------------------|-------------------------------|---------------|
| C. Christopher Gaut | 2014 | 664,739 | _ | 1,287,483 | 1,125,014 | 2,412,497 | 1,125,000 | 1,113,353 | 46,532 | 5,362,121 |
| Chief Executive Officer and Chairman of the Board (7) | 2013 | 626,720 | _ | 1,173,531 | 1,066,748 | 2,240,279 | 1,066,674 | 217,551 | 30,100 | 4,181,324 |
| | 2012 | 628,434 | — | — | 1,324,600 | 1,324,600 | 1,435,508 | 292,186 | 15,000 | 3,695,728 |
| James W. Harris | 2014 | 393,375 | _ | 343,377 | 300,011 | 643,388 | 300,001 | 422,120 | 27,536 | 1,786,420 |
| Executive Vice President and Chief Financial Officer | 2013 | 363,940 | _ | 293,455 | 266,752 | 560,207 | 266,647 | 82,103 | 19,552 | 1,292,449 |
| | 2012 | 339,063 | _ | _ | 399,600 | 399,600 | 432,019 | 100,793 | 15,000 | 1,286,475 |
| Prady Iyyanki | 2014 | 461,951 | _ | 457,772 | 400,006 | 857,778 | 400,001 | 606,170 | 24,259 | 2,350,159 |
| Executive Vice President; Chief Operating Officer (8) | | | _ | | | | | | | |
| James L. McCulloch | 2014 | 344,382 | _ | 247,969 | 216,678 | 464,647 | 216,674 | 365,935 | 20,731 | 1,412,369 |
| Sr. Vice President, General Counsel and Secretary | 2013 | 331,594 | _ | 238,432 | 216,736 | 455,168 | 216,698 | 74,254 | 15,300 | 1,093,014 |
| | 2012 | 319,636 | _ | — | 333,000 | 333,000 | 358,193 | 95,047 | 15,000 | 1,120,876 |
| Pablo G. Mercado | 2014 | 277,788 | — | 144,980 | 126,685 | 271,665 | 126,675 | 186,096 | 19,089 | 881,313 |
| Vice President—Corporate Strategy and Treasurer (9) | 2013 | 259,818 | — | 132,112 | 120,091 | 252,203 | 119,996 | 29,091 | 20,700 | 681,808 |
| | | | — | | | | | | | |
| Wendell R. Brooks | 2014 | 391,208 | — | _ | — | _ | _ | 588,538 | 27,385 | 1,007,131 |
| Executive Vice President; President—Production & Infrastructure (10) | 2013 | 387,981 | — | 293,455 | 266,752 | 560,207 | 266,647 | 138,258 | 15,300 | 1,368,393 |
| | 2012 | 377,061 | _ | | 473,600 | 473,600 | 516,783 | 91,000 | 15,000 | 1,473,444 |

(1) (2) The amounts disclosed in this column include amounts voluntarily deferred under the Forum Energy Technologies, Inc. Deferred Compensation and Restoration Plan.

The amounts in this column reflect the aggregate grant date fair value of Performance Share Awards at the target amount, calculated in accordance with FASB Accounting Standards Topic 718. At the maximum amount, these values for Messrs. Gaut, Harris, Iyyanki, McCulloch and Mercado would be \$2,574,966, \$686,754, \$915,544, \$495,938 and \$289,960. In February 2015, we issued 6,955, 1,855, 2,473, 1,340 and 983 shares of common stock to each of Messrs. Gaut, Harris, Iyyanki, McCulloch and Mercado in the aggregate in connection with the vesting of performance awards granted in February 2013 and February 2014. For additional information, see Note 12 to our consolidated financial statements in our annual report on Form 10-K for the year ended December 31, 2014. The amounts disclosed in the "2014," "2013" and "2012" rows represent the grant date fair value in 2014, 2013 and 2012, respectively, of

(3)

restricted stock, restricted stock unit awards and stock options as determined in accordance with FASB Accounting Standards Topic 718. All 2012 equity awards were granted based on the fair market value of a share of our common stock being \$20.00. Other assumptions with respect to stock options included: (a) an exercise price of \$20.00; (b) an expected term of 6.25 years; (c) volatility of 35.87%; (d) a dividend yield of 0.0%; (e) a risk free investment rate of 1.13%; and (f) a Black-Scholes value of \$7.39. All 2013 equity awards were granted based on the fair market value of a share of our common stock being \$26.05. Other assumptions with respect to stock options included: (a) an exercise price of \$26.05; (b) an expected term of 6.25 years; (c) volatility of 30.46%; (d) a dividend yield of 0.0%; (e) a risk free investment rate of 1.17%; and (f) a Black-Scholes value of \$8.41. All 2014 equity awards were granted based on the fair market value of a share of our common stock being \$26.96. Other assumptions with respect to stock options included: (a) an exercise price of \$26.06; (b) an expected term of 6.25 years; (c) volatility of 30.46%; (d) a dividend yield of 0.0%; (e) a risk free investment rate of 1.17%; and (f) a Black-Scholes value of \$8.41. All 2014 equity awards were granted based on the fair market value of a share of our common stock being \$26.96. Other assumptions with respect to stock options included: (a) an exercise price of \$26.96; (b) an expected term of 6.25 years; (c) volatility of 27.42%; (d) a dividend yield of 0.0%; (e) a risk free investment rate of 1.96%; and (f) a Black-Scholes value of \$8.47. For additional information, see Note 12 to our consolidated financial statements in our annual report on Form 10-K for the year ended December 31, 2014. The amounts disclosed in this column represent the aggregate grant-date fair value of restricted stock, restricted stock unit awards and performance share awards, as reflected in columns A and B.

(4)

and B.

Amounts in the "2014," "2013" and "2012" rows reflect the MIP award payments that we made to each individual during the first quarters of 2015, 2014 and 2013, respectively. All amounts reflected in this column for 2014 represent contributions that we made to each individual's 401(k) Plan account, contributions we made related to profit sharing for 2014 and (5) (6) matching contributions made in connection with our deferred compensation plan. The table below summarizes the amounts of such contributions and profit sharing for 2014.

| | | Profit Sharing | |
|---------------------|---------------------------|----------------|----------------------------|
| Name | 401(k) Plan Contributions | C | Deferred Compensation Plan |
| C. Christopher Gaut | 10,400 | 19,942 | 16,190 |
| James W. Harris | 10,400 | 11,801 | 5,335 |
| Prady Iyyanki | 10,400 | 13,859 | - |
| James L. McCulloch | 10,400 | 10,331 | - |
| Pablo G. Mercado | 10,400 | 8,334 | 356 |
| Wendell R. Brooks | 10,400 | 11,736 | 5,248 |
| | | | |

Mr. Gaut does not receive compensation for service as a director. Mr. Iyyanki was not a named executive officer prior to 2014.

(8)

(9) (10) Mr. Mercado was not a named executive officer prior to 2013. Mr. Brooks retired as an executive officer of our company in December 2014. For a description of the terms of his retirement, see "—Employment Agreements—Brooks Retirement."

Grants of plan-based awards for 2014

| | | Equity Inc | entive Pla | youts Under n Awards(1) | Non-Inc | entive Plan | | All Other Stock Awards: Number of | All Other Option Awards: Number of Securities | Exercise or Base Price of Option | Grant Date Fair Value of Stock and Option |
|---------------------|---------------|------------------|---------------|----------------------------|-------------------|----------------|-----------------|--------------------------------------------|-----------------------------------------------------------|----------------------------------------|----------------------------------------------------|
| Name | Grant Date | Threshold (#) | Target (#) | Maximum (#) | Threshold (\$) | Target (\$) | Maximum (\$) | Shares of Stock (3)(4) | Underlying Options (3)(5) | Awards (5) (\$/Share) | Awards (6) (\$) |
| C. Christopher Gaut | Dutt | (") | <u>_(")</u> | (") | | 843,750 | 1,687,500 | <u>otoen (-)(-)</u> | <u>opuono (*,(*)</u> | (0,01010) | (\$) |
| | 2/21/2014 | | | | | | | | 132,851 | 26.96 | 1,125,000 |
| | 2/21/2014 | | | | | | | 41,729 | | | 1,125,014 |
| | 2/21/2014 | 10,433 | 41,729 | 83,458 | | | | | | | 1,287,483 |
| James W. Harris | | | | | _ | 319,902 | 639,804 | | | | |
| | 2/21/2014 | | | | | | | | 35,427 | 26.96 | 300,001 |
| | 2/21/2014 | | | | | | | 11,128 | | | 300,011 |
| | 2/21/2014 | 2,782 | 11,128 | 22,256 | | | | | | | 343,377 |
| Prady Iyyanki (7) | | | | | — | 475,000 | 950,000 | | | | |
| | 1/13/2014 | | | | | | | 31,961 | | | 900,022 |
| | 2/21/2014 | | | | | | | | 47,236 | 26.96 | 400,001 |
| | 2/21/2014 | | | | | | | 14,837 | | | 400,006 |
| | 2/21/2014 | 3,710 | 14,837 | 29,676 | | | | | | | 457,772 |
| James L. McCulloch | | | | | — | 277,322 | 554,644 | | | | |
| | 2/21/2014 | | | | | | | | 25,587 | 26.96 | 216,674 |
| | 2/21/2014 | | | | | | | 8,037 | | | 216,678 |
| | 2/21/2014 | 2,010 | 8,037 | 16,074 | | | | | | | 247,969 |
| | | | | | | | | | | | |

| | | | | youts Under n Awards(1) | | Future Payentive Plan A | | All Other Stock Awards: Number of | All Other Option Awards: Number of Securities | Exercise or Base Price of Option | Grant Date Fair Value of Stock and Option |
|-------------------|-----------|-----------|--------|----------------------------|-----------|-------------------------|---------|--------------------------------------------|-----------------------------------------------------------|----------------------------------------|----------------------------------------------------|
| | Grant | Threshold | Target | Maximum | Threshold | Target | Maximum | Shares of | Underlying | Awards (5) | Awards (6) |
| Name | Date | (#) | (#) | (#) | (\$) | (\$) | (\$) | Stock (3)(4) | Options (3)(5) | (\$/Share) | (\$) |
| Pablo G. Mercado | | | | | — | 141,032 | 282,064 | | | | |
| | 2/21/2014 | | | | | | | | 14,959 | 26.96 | 126,675 |
| | 2/21/2014 | | | | | | | 4,699 | | | 126,685 |
| | 2/21/2014 | 1,175 | 4,699 | 9,398 | | | | | | | 144,980 |
| Wendell R. Brooks | | | | | _ | 400,000 | 800,000 | | | | |
| | 2/21/2014 | | | | | | | | — | N/A | _ |
| | 2/21/2014 | | | | | | | — | | | — |
| | 2/21/2014 | _ | _ | _ | | | | | | | _ |
| | | | | | | | | | | | |

(1) The amounts in this column represent the estimated future payouts under the long-term incentive plan for performance awards approved by the Committee during 2014. The performance awards were granted to the Company's executive officers and are based upon our TSR, measured over a one-, two and three-year performance period. These awards are settled in the Company's shares of common stock upon the attainment of specified performance goals based on relative TSR. If the minimum threshold for the performance period is not met, no amount will be paid for that period. Payments are calculated by linear interpolation for performance between the threshold and target and between the target and maximum for each component. For additional information about performance awards, please read "Compensation Discussion and Analysis — Elements of compensation for our named executive officers."

(2)executive officers.

(3) All awards in this column were made pursuant to our 2010 Plan. For additional information about the 2010 Plan, please read "Compensation Discussion and Analysis - Elements of compensation for our named executive officers — Long-Term Equity Based Incentives." This column consists of restricted stock units, which vest in four equal annual installments beginning on the first anniversary of the grant date.

(4) (5)

This column consists of options to purchase our common stock granted in February 2014 and become exercisable in four equal annual installments beginning on the first anniversary of the grant date and expire on the tenth anniversary on the date of issuance. The exercise price may be paid in cash or by tendering shares of our common stock. Applicable tax obligations may be paid in cash or by the withholding of shares of our common stock. The exercise price for these nonqualified stock options represents the closing price of our common stock on the date of

(6) (7)

grant. Represents the aggregate grant date fair value of the award computed in accordance with FASB ASC Topic 718. Mr. Iyyanki received an award of 31,961 restricted stock units in connection with his employment agreement effective January 13, 2014.

Outstanding equity awards at 2014 fiscal year end

The table below sets forth awards that were granted both prior to the Combination as well as awards that we granted under the 2010 Plan. Expiration dates are also shown for each individual award. Additionally, no performance-based equity grants were made prior to 2013.

| | | Option | Awards | | Stock | Awards | Equity I Plan A | |
|---------------------|----------------------------------------------------------|-------------------------------------------------------------|--------------------------------------------------------------|---------------------------------------------------------------------------------|---------------------------------------------------------|---------------------------------------------------------------------------|-------------------------------------------------------|---------------------------------------------------------------------------|
| | underlyin | of securities g unexercised ptions | Option exercise price | Option expiration date | Number of shares of stock that have not vested | Market value of shares of stock that have not vested (1) (\$) | Unearned shares that have not vested (2) (#) | Market value of unearned shares that have not vested (1) (\$) |
| C. Christopher Gaut | exercisable 2,097,609 97,125 31,712 — | unexercisable 97,125 (3) 95,138 (4) 132,851(5) | \$7.68 \$20.00 \$26.05 \$26.96 | 08/01/2020 04/12/2022 02/21/2023 02/21/2024 | 33,115 (6) 30,713 (7) 41,729 (8) | 686,474 636,681 865,042 | 17,258 | 357,758 |
| James W. Harris | 222,000 21,053 7,131 29,230 7,927 — | | \$7.68 \$7.68 \$15.35 \$20.00 \$26.05 \$26.96 | 08/01/2020 11/29/2020 12/7/2021 04/12/2022 02/21/2023 02/21/2024 | 1,786 (10) 9,990 (6) 7,680 (7) 11,128 (8) | 37,024 207,092 159,206 230,683 | 4,489 | 93,057 |
| Prady Iyyanki | — | 47,236 (5) | \$26.96 | 02/21/2024 | 42,614 (11) 14,837 (8) | 883,388 307,571 | 3,710 | 76,908 |
| James L. McCulloch | 116,500 24,235 6,442 — | | \$7.68 \$20.00 \$26.05 \$26.96 | 10/25/2020 04/12/2022 02/21/2013 02/21/2024 | 8,325 (6) 6,240 (7) 8,037 (8) | 172,577 129,355 166,607 | 3,396 | 70,399 |
| Pablo G. Mercado | 22,375 13,690 3,567 — | 8,325 (12) 13,690 (3) 10,703 (4) 14,959 (5) | \$15.35 \$20.00 \$26.05 \$26.96 | 12/02/2021 04/12/2022 02/21/2023 02/21/2024 | 4,625 (6) 3,458 (7) 4,699 (8) | 95,876 71,684 97,410 | 1,944 | 40,299 |
| Wendell R. Brooks | 17,094 12,802 259,000 34,965 7,928 | 34,965 (3) 23,782 (4) | \$5.85 \$5.85 \$7.68 \$20.00 \$26.05 | 11/20/2018 12/16/2019 08/01/2020 04/12/2022 02/21/2023 | 11,840 (6) | 245,443 | 1,707 | 35,386 |

(1) (2) Amounts in this column were calculated by assuming a market value of our common stock of \$20.73 per share, the closing price of our common stock on December 31, 2014.

The number of uncarned performance share awards and market value of uncarned performance share awards disclosed in these columns assume that each uncarned performance share awards grant is paid out at the threshold level of performance in our common stock using the closing share price on December 31, 2014, except where the performance during the completed fiscal years over which performance for each grant is measured has exceeded the threshold, in which case the amounts are based on the next higher performance measure (target or maximum). Performance unit award grants are based upon a three-year cycle with vesting at the end of the cycle. The performance awards may only be settled in common stock.

Options vest annually in equal installments over a two-year period on each of April 12, 2015 and 2016. Options vest annually in equal installments over a three-year period on each of February 21, 2015, 2016 and 2017. Options vest annually in equal installments over a four-year period on each of February 21, 2015, 2016, 2017 and 2018.

Restricted stock vests annually in equal installments over a two-year period on each of April 12, 2015 and 2016. Restricted stock units vest annually in equal installments over a three-year period on each of February 21, 2015, 2016 and 2017.

(3) (4) (5) (6) (7) (8) (9) (10) Restricted stock units vest annually in equal installments over a four-year period on each of February 21, 2015, 2016, 2017 and 2018.

Options vest on December 7, 2015.

Restricted stock vests on December 7, 2015.

(11) Restricted stock units vest annually in equal installments over a four-year period on each of January 13, 2015, 2016, 2017 and 2018.

(12)Options vest on December 2, 2015.

Options exercised and stock vested in the 2014 fiscal year

Values shown in the table below were calculated by multiplying the number of shares of restricted stock or restricted stock units that vested by the market value of our common stock on the date of vesting and stock options exercised by the difference between the market value of our common stock on the date of exercise and the exercise price of such stock options.

| | Stock | Awards | Option | n Awards |
|---------------------|-----------------------------------------|------------------------------|----------------------------------|---------------------------------|
| | Number of shares acquired on vesting | Value realized on vesting | Stock option awards exercised | Value realized upon exercise |
| C. Christopher Gaut | 37,032 | \$1,044,417 | 180,000 | \$2,726,400 |
| James W. Harris | 15,858 | \$419,900 | | · · · · <u> </u> |
| Prady Iyyanki | | | — | _ |
| James L. McCulloch | 24,602 | \$681,513 | 75,500 | \$1,895,344 |
| Pablo G. Mercado | 4,617 | \$130,810 | 2,600 | \$27,912 |
| Wendell R. Brooks | 22,879 | \$559,139 | — | — |

Pension benefits

We maintain a 401(k) Plan for our employees, including our named executive officers, but our named executive officers do not participate in a defined benefit pension plan.

Non-qualified deferred compensation

In 2013, we adopted a non-qualified deferred compensation plan that permits eligible participants, including our named executive officers, to make contributions (and to receive matching contributions) in excess of the Internal Revenue Code limitations. In February 2015 and in light of the suspension of the Company's 401(k) matching program, the Committee determined it was appropriate to suspend matching contributions on participant deferrals under the deferred compensation plan.

The plan provides that a participant may defer up to 50% of his base compensation and all or any portion of his bonus. All deferred amounts are credited with earnings through the date paid.

Each named executive officer is 100% vested in all prior matching contributions as a result of having satisfied the service requirements. Benefits under the plan are paid upon termination of employment in a cash lump sum or in annual installments over a period not longer than five years, as the participant elects. The Committee is responsible for administering this plan.

Upon a "change of control" within the meaning of the 2010 Plan, all account balances will be fully vested.

The following table provides detail with respect to each defined contribution that provides for the deferral of compensation on a basis that is not taxqualified:

| Name | Executive Contributions in Last Fiscal Year (\$) | Registrant Contributions in Last Fiscal Year (\$) | Aggregate Earnings in Last Fiscal Year (\$) | Aggregate Withdrawals / Distributions (\$) | Aggregate Balance at Last Fiscal Year End |
|---------------------|-----------------------------------------------------------|------------------------------------------------------------|------------------------------------------------------|-----------------------------------------------------|----------------------------------------------------|
| C. Christopher Gaut | 283,705 | 14,800 | 12,469 | | 310,974 |
| James W. Harris | 236,773 | 4,542 | 7,479 | _ | 248,794 |
| Prady Iyyanki | _ | _ | _ | — | — |
| James L. McCulloch | _ | _ | | _ | _ |
| Pablo G. Mercado | 12,801 | 123 | 491 | | 13,416 |

Employment agreements

We entered into employment agreements with each of Messrs. Gaut and Harris effective August 2, 2010. We entered into an employment agreement with Messrs. McCulloch and Iyyanki effective October 25, 2010 and January 13, 2014, respectively. Mr. Mercado is not a party to an employment agreement with Forum. On December 18, 2014, Mr. Brooks entered into an agreement with us pursuant to which he retired as an officer of Forum Energy Technologies effective December 31, 2014.

Each employment agreement contains substantially similar provisions with the exception of the determination of the amount of the severance benefit described below under "Quantification of payments." Each employment agreement automatically extends for one-year periods on the anniversary of the effective date unless either party gives sixty days prior written notice of its intention to not renew the term of employment. The employment term can also be terminated at any time upon prior written notice by us or the executive. Each employment agreement provides that the annual base salary for the executive will not be less than the following: Mr. Gaut, \$625,000; Mr. Harris, \$300,000; Mr. Brooks, \$375,000; and Mr. McCulloch, \$285,000. Each executive will be eligible to participate in, and may be awarded an annual bonus under, our annual cash incentive bonus program if certain performance targets are met for the performance period, which is expected to be each calendar year. Under each of the employment agreements, if the executive's employment is terminated prior to the expiration of the term by the executive for good reason, by notice of non-renewal by us or by our action for any reason other than the executive's death or disability or for cause, subject to the executive's execution and nonrevocation of a release within the period specified in the employment agreement, the executive will be entitled to receive certain severance payments and benefits from us. Please see the "Potential payments upon termination and change in control" section below for a more detailed description of the terms and payments provided under each of the employment agreements in connection with severance benefits upon certain terminations of employment.

Brooks Retirement

On December 18, 2014, Mr. Brooks entered into a Retirement and Separation Agreement (the "*Agreement*") under which Mr. Brooks retired from the Company effective as of December 31, 2014 (the "*Retirement Date*"). Pursuant to the agreement, Mr. Brooks was eligible for an annual cash incentive award for 2014, all of his outstanding unvested restricted stock and restricted stock units granted in April 2012 and February 2013 vested, his outstanding stock options granted in April 2012 and February 2013 vested and all vested options will remain exercisable until December 31, 2017. In addition, unvested performance-based units held by Mr. Brooks for the performance period beginning January 1, 2013 and ending December 31, 2014 vested on the date immediately following the Retirement Date and were issued to Mr. Brooks on March 13, 2015. For the performance period beginning January 1, 2013 and ending December 31, 2015, 2/3 of the performance shares will vest on the date immediately following the Retirement Date and will be issued to Mr. Brooks on March 15, 2016, and the remaining 1/3 of such shares will be forfeited.

Potential payments upon termination and change in control

The employment agreements we maintain with our named executive officers will provide the executives with severance benefits upon certain terminations of employment, and the individual award agreements that govern our stock option and restricted stock awards under the 2010 Plan contain accelerated vesting provisions that will apply upon a Change in Control (as defined below).

The employment agreements for each of our named executive officers contain similar termination provisions. Under the employment agreements, if the executive's employment is terminated prior to the expiration of the term by the executive for good reason (as defined below), by notice of non-renewal by us or by our action for any reason other than his death or disability (as defined below) or for cause (as defined below), subject to the executive's execution and nonrevocation of a release within the period specified in the employment agreement, the executive will be entitled to receive the following benefits: (1) a lump sum payment of an amount equal to the applicable "severance multiple" times the sum of his annual base salary at the time of the termination plus a specified percentage of his annual base salary, (2) a lump sum payment of an amount equal to his unpaid bonus for the prior calendar year, if any, payable at the same time such bonus is paid to active executives, (3) a lump sum payment of an amount equal to his bonus for the calendar year in which his termination occurs, if any, as determined in good faith by our board of directors in accordance with the performance criteria established pursuant to the employment agreement, prorated through and including the date of termination, payable at the same time as such bonus is paid to active executives and (4) if he elects COBRA continuation coverage for himself and his eligible dependents, monthly reimbursement of the differential between the COBRA premium and the active executive contribution amount for such coverage under our group health plans for up to eighteen months.

The employment agreements provide that the "severance multiple" in clause (1) above is two for each of our named executive officers unless the executive's termination of employment occurs on or within two years after the occurrence of a Change in Control, in which case the "severance multiple" is three. The employment agreements for our named executive officers provide that any payments or benefits to which the executive may be entitled (whether under the employment agreement or otherwise), which would be subject to a parachute payment excise tax under Section 4999 of the Code will be reduced to an amount that would no longer create a parachute payment or be paid in full, whichever produces the better net after-tax position for the executive. If a Named Executive Officer's employment is terminated for any reason other than those described above, the executive will continue to receive his compensation and benefits to be provided by us until the date of termination, and the compensation and benefits will terminate contemporaneously with the termination of his employment. Under the terms of the employment agreements, subject to certain exceptions, the executives may not compete in the market in which we and our respective affiliates engage during his employment and for two years following the termination of his employment.

The employment agreements define the term "Good Reason" as any of the following events: (1) a material decrease in annual base salary (other than as part of a decrease of up to 10% for all of our executive officers); (2) in the case of Mr. Gaut, the executive's demotion from his current position with Forum, and in the case of Messrs. Harris, Iyyanki and McCulloch a material diminution in the executive's authority, duties or responsibilities (other than certain changes in management structure primarily affecting reporting responsibility); or (3) an involuntary relocation of the geographic location of the executive's duties or fulfill his obligations under the employment agreement by reason of any physical or mental impairment for a continuous period of not less than three months. The employment agreements state that a termination for "Cause" will occur when an executive has (a) engaged in gross negligence or willful misconduct in the performance of his duties with respect to us, (b) materially breached any material provision of his employment agreement or any written corporate policy, (c) willfully engaged in conduct that is materially injurious to us or (d) been convicted of, pleaded no contest to or received adjudicated probation or deferred adjudication in connection with a felony involving fraud, dishonesty or moral turpitude.

Mr. Mercado is a participant in our severance plan, which is made available to certain individuals designated by our Chief Executive Officer. Under the severance plan, if the participant incurs a qualifying termination event (as defined in the severance plan), the participant will be entitled to receive a severance benefit equal to a lump sum payment of an amount equal to the applicable "severance multiple" times the sum of his annual base salary at the time of the termination plus such amounts the participant could have received in cash had he not elected to contribute to an employee benefit plan maintained by us. The severance plan provides that the "severance multiple" is one for each participant unless the participant's termination of employment occurs on or within two years after the occurrence of a Change in Control, in which case the "severance multiple" is two.

In terms of the severance benefits payable to our named executive officers under the circumstances described above that are based on the "severance multiple," the following table sets out the formula for determining the amount of such benefits for the named executive officers under the agreements or the severance plan, as applicable.

| Executive | Base salary as of December 31, 2014 ("B") | 2014 annual bonus target ("T") as a percent of base | Severance amount for termination not within 2 years after a change in control | Severance amount for termination within 2 years after a change in control |
|---------------------|-------------------------------------------------|-----------------------------------------------------------|----------------------------------------------------------------------------------------|------------------------------------------------------------------------------------|
| C. Christopher Gaut | \$675,000 | 125 | 2 times (B+T) | 3 times (B+T) |
| James W. Harris | \$399,877 | 80 | 2 times (B+T) | 3 times (B+T) |
| Prady Iyyanki | \$475,000 | 100 | 2 times (B+T) | 3 times (B+T) |
| James L. McCulloch | \$346,653 | 80 | 2 times (B+T) | 3 times (B+T) |
| Pablo G. Mercado | \$282,064 | 50 | 1 times (B+T) | 2 times (B+T) |

"Change in Control" is generally defined in the employment agreements to occur upon (1) the acquisition by an individual, entity or group (within the meaning of the Exchange Act) of the beneficial ownership of fifty percent or more of either (a) our then outstanding shares of common stock, or (b) the combined voting power of our then outstanding voting securities entitled to vote in our election of directors; (2) the date the individuals who, immediately following the time when our stock becomes publicly traded, constitute our board of directors (and certain approved individuals who become directors after such time) cease to constitute a majority of the board of directors; or (3) the consumnation of a corporate transaction (merger, reorganization, consolidation or a sale of all or substantially all of our assets) unless, following that transaction, all or substantially all of the individuals and

entities that were the beneficial owners of our outstanding common stock and outstanding voting securities prior to the transaction still beneficially own more than fifty percent of those shares of common stock or voting power of the resulting entity following the transaction and at least a majority of the members of the board of directors of the ultimate parent entity resulting from the transaction were members of our board of directors at the time of the execution of the agreement that led to the transaction.

The restricted stock, restricted stock unit and stock option award agreements under our 2010 Plan have accelerated vesting provisions in the event of a Change in Control (the 2010 Plan and award agreements contain substantially the same definition of a Change in Control as provided within the Named Executive Officer's employment agreement). If a Change in Control occurs during the period of time that the award is still outstanding, any unvested portion of the award will immediately vest so long as the executive has been continuously employed with us from the date of grant until the Change in Control event. With respect to the performance share awards, in the event of a Change in Control (as defined in the 2010 Plan) all performance share awards will vest and be earned at the target level for each applicable performance period.

Quantification of payments

The table below discloses the amount of compensation and/or benefits due to our named executive officers in the event of their termination of employment and/or in the event we undergo a Change in Control. The amounts disclosed assume such termination and/or the occurrence of such Change in Control was effective December 31, 2014, and use the closing price of our common stock on that date of \$20.73. The column titled "Termination without cause, for good reason or due to non-extension by company not within a two-year period following a change in control" utilizes the one times (B+T) formula above, except for Mr. Mercado who would receive one times base salary, while the column titled "Termination without cause, for good reason or due to non-extension by company not within a two-year period following a change in control" utilizes the three times (B+T) formula, except for Mr. Mercado who would receive one times base salary, while the column titled "Termination without cause, for good reason or due to non-extension by company not within a control" utilizes the three times (B+T) formula, except for Mr. Mercado who would receive one times base salary, while the column titled "Termination without cause, for good reason or due to non-extension by company within a two-year period following a change in control" utilizes the three times (B+T) formula, except for Mr. Mercado who would receive two times base salary. COBRA premiums reflected below are based upon the monthly premiums in effect for each of the Named Executive Officers with respect to medical, dental and vision expenses effective as of January 1, 2015 for a period of eighteen months. The amounts below constitute estimates of the amounts that would be paid out to our named executive officers upon their respective terminations and/or upon a Change in Control under such arrangements, but final amounts can only be determined with certainty upon the actual event. The actual amounts to be paid out are dependent on various factors, which may or may not exist at the tim

| Named Executive Officer | Termination due to death or disability (\$) | Termination without cause, for good reason or due to non-extension by company not within a two-year period following a change in control (\$) | Termination without cause, for good reason or due to non-extension by company within a two- year period following a change in control (\$) | Change in control without termination (\$) |
|--------------------------------------------------|------------------------------------------------|--------------------------------------------------------------------------------------------------------------------------------------------------------------|-----------------------------------------------------------------------------------------------------------------------------------------------------------|--------------------------------------------------|
| C. Christopher Gaut Salary | N/A | 1,350,000 | 2,025,000 | _ |
| Bonus Amounts | N/A | 1,687,500 | 2,531,250 | — |
| COBRA Premiums Accelerated Equity Vesting (1) | N/A 850,365 | 13,920 N/A | 13,920 3,118,730 | 3,118,730 |
| Total | 850,365 | 3,051,420 | 7,688,900 (2) | 3,118,730 |
| James W. Harris | | | | |
| Salary | N/A | 799,754 | 1,199,631 | — |
| Bonus Amounts COBRA Premiums | N/A N/A | 639,803 19.938 | 959,705 19,938 | |
| Accelerated Equity Vesting (1) | 216,587 | N/A | 855,661 | 855,661 |
| Total | 216,587 | 1,459,495 | 3,034,935 (2) | 855,661 |
| Prady Iyyanki | | | | |
| Salary | N/A | 950,000 | 1,425,000 | _ |
| Bonus Amounts COBRA Premiums | N/A N/A | 950,000 19,938 | 1,425,000 19,938 | _ |
| Accelerated Equity Vesting (1) | 85,428 | 19,956 N/A | 1,395,979 | 1,395,979 |
| Total | 85,428 | 1,919,938 | 4,265,917 (2) | 1,395,979 |
| James L. McCulloch | | | | |
| Salary | N/A | 693,306 | 1,039,959 | — |
| Bonus Amounts | N/A | 554,645 | 831,967 | — |
| COBRA Premiums Accelerated Equity Vesting (1) | N/A 170,193 | 1,443 N/A | 1,443 653,854 | 653,854 |
| Total | 170,193 | 1,249,394 | 2,527,223 (2) | 653,854 |
| Pablo G. Mercado | | | | |
| Salary | N/A | 282,064 | 564,128 | |
| Bonus Amounts | N/A | · | | — |
| COBRA Premiums | N/A | | 416 5 41 | |
| Accelerated Equity Vesting (1) Total | 95,710 95,710 | N/A 282,064 | 416,541 980,669 (2) | 416,541 416,541 |
| | , - | , | | , |
| Total | 1,418,283 | 7,962,311 | 18,497,644 | 6,440,765 |

(1) Calculated based on (i) the difference between the closing price of our common stock on December 31, 2014 (\$20.73) and the exercise price of unvested stock options as of such date, in the case of stock options, and (ii) the closing price of our common stock on December 31, 2014 (\$20.73), in the case of restricted stock, restricted stock units or performance shares.

(2) Each of our NEO's compensation may be reduced such that no portion of such amounts and benefits received are subject to an excise tax under Section 4999 of the Code.

DIRECTOR COMPENSATION

Directors' fees

All non-employee directors received an annual base cash retainer of \$70,000. C. Christopher Gaut does not receive an annual retainer or any other form of compensation for his service on the board of directors. The Chairperson of the Audit Committee received an additional annual retainer of \$20,000, and the other members of that committee received an additional annual retainer of \$10,000, in each case prorated as applicable. The Chairperson of the Nominating, Governance & Compensation Committee received an additional annual retainer of \$15,000, and the other members of that committee received an additional annual retainer of \$15,000, and the other members of that committee received an additional annual retainer of \$15,000, and the other members of that committee received an additional annual retainer of \$15,000, and the other members of that committee received an additional annual retainer of \$15,000, and the other members of that committee received an additional annual retainer of \$15,000, and the other members of that committee received an additional annual retainer of \$15,000, and the other members of that committee received an additional annual retainer of \$15,000, and the other members of \$20,000. We have not paid board of directors meeting fees or committee meeting fees to our directors.

Director equity-based compensation

Each non-employee director receives equity-based compensation in the form of restricted stock or restricted stock units. The form of award to a director is at the election of that director. Awards of restricted stock and restricted stock units for 2014 are more fully described in the table below. For the 2014 annual award made in February 2014, the award totaled an amount equal to \$125,000 (rounded up to the nearest whole share), calculated based on the stock price at the close of trading on the relevant grant date. The 2014 annual awards have a twelve month vesting period from the date of grant. A director may elect to defer settlement of restricted stock units, in which case such settlement will occur upon termination of service in a cash lump sum or in annual installments over a period no longer than 10 years.

Director Compensation for the year ended December 31, 2014

| | Fees Earned or Paid | | |
|--------------------|------------------------|----------------------------------|------------|
| Name | in Cash (\$) | Stock Awards ⁽¹⁾ (\$) | Total (\$) |
| Evelyn M. Angelle | 90,000 | 125,014 | 215,014 |
| David C. Baldwin | 70,000 | 125,014 | 195,014 |
| John A. Carrig | 77,500 | 125,014 | 202,514 |
| Michael McShane | 85,000 | 125,014 | 210,014 |
| Franklin Myers | 100,000 | 125,014 | 225,014 |
| Terence M. O'Toole | 77,500 | 125,014 | 202,514 |
| John Schmitz | 80,000 | 125,014 | 205,014 |
| Louis A. Raspino | 77,500 | 125,014 | 202,514 |
| Andrew L. Waite | 70,000 | 125,014 | 195,014 |

(1) The amounts in the "Stock Awards" column represent the grant-date fair value in 2014 as determined in accordance with the FASB Accounting Standards Topic 718. On February 21, 2014, Ms. Angelle and Messrs. Carrig and Waite received grants of restricted stock units and Messrs. Baldwin, McShane, Myers, O'Toole, Schmitz and Raspino received grants of restricted stock, each at the grant date price of \$26.96. For additional information, see Note 12 to our consolidated financial statements in our annual report on Form 10-K for the year ended December 31, 2014.

As of December 31, 2014, the total number of shares of common stock subject to outstanding stock option awards, and restricted stock or restricted stock unit awards held by each director is as follows:

| Name | Option Awards | Restricted Stock Units/Restricted Stock (1) |
|--------------------|----------------------|---------------------------------------------|
| Evelyn M. Angelle | 12,617 | 12,934 |
| David C. Baldwin | — | 4,637 |
| John A. Carrig | 6,549 | 12,934 |
| Michael McShane | 28,786 | 4,637 |
| Franklin Myers | 1,628 | 4,637 |
| Terence M. O'Toole | — | 4,637 |
| John Schmitz | 19,536 | 4,637 |
| Louis A. Raspino | 6,179 | 4,637 |
| Andrew L. Waite | | 8,441 |

(1) In 2014, Ms. Angelle and Messrs. Carrig and Waite received vested grants totaling 8,297, 8,297 and 3,804 restricted stock units, respectively. Ms. Angelle has elected to defer settlement of the restricted stock units until the earlier of 10 years from the date of grant or her separation from service as a director. Messrs. Carrig and Waite have elected to defer settlement of such restricted stock units until each of their dates of separation from service as a director on our board of directors.

Director deferred compensation

Non-employee directors are eligible to participate in our deferred compensation plan. The plan provides that a director may defer all or any portion of his or her cash retainer paid for services as a director. All deferred cash amounts are credited with earnings through the date paid based on one or more benchmark rates selected by the Committee with a minimum return rate equal to the prime rate as published in the Wall Street Journal plus one percentage point. Upon a "change of control" within the meaning of Internal Revenue Code Section 409A, all account balances will be fully vested. The definition of a change of control event is the same as the definition under the 2010 Plan.

EQUITY COMPENSATION PLAN INFORMATION

The following table sets forth information about our common stock that may be issued under our existing equity compensation plan as of December 31, 2014.

| Plan Category | Number of Securities to be Issued upon Exercise of Outstanding Options, Warrants and Rights | Weighted Average Exercise Price of Outstanding Options, Warrants and Rights | Number of Securities Remaining Available for Future Issuance |
|-----------------------------------------------------------------------------------------------------------------------------------------|------------------------------------------------------------------------------------------------------------|--------------------------------------------------------------------------------------|--------------------------------------------------------------------------|
| Equity compensation plans approved by security holders (1) Equity compensation plans not approved by security holders Total | 4,158,707 4,158,707 4,158,707 | \$9.42 \$9.42 | 9,236,502 (2) <u>0</u> 9,236,502 |

(1) Consists of the 2010 Plan and the Employee Stock Purchase Plan.

(2) Shares remaining available for issuance under the 2010 Plan with respect to awards (other than outstanding awards) could be issued in the form of stock options, stock appreciation rights, stock awards and stock units. From January 1, 2015 through March 23, 2015, we have issued an additional 1,312,149 awards under the plan in the form of restricted stock units, restricted stock, stock options and performance shares assuming achievement of targets set by the board of directors). In 2014, we issued 118,043 shares of common stock under our Employee Stock Purchase Plan.



ADVISORY RESOLUTION TO APPROVE EXECUTIVE COMPENSATION

In accordance with Section 14A of the Exchange Act and the related rules of the SEC, we are providing our stockholders with the opportunity to approve, on a non-binding, advisory basis, the compensation of our named executive officers. This item, commonly referred to as a "say-on-pay" vote, provides you, as a stockholder, the opportunity to express your views regarding the compensation of our named executive officers as disclosed in this proxy statement.

Our executive compensation program is designed to attract, motivate and retain our named executive officers, who are critical to our success. Under our program, our named executive officers are rewarded for strong corporate performance, the achievement of specific annual goals and the realization of increased stockholder value. Please read "Compensation Discussion and Analysis" and "Executive Compensation" for additional details about our executive compensation programs, including information about the fiscal year 2014 compensation of our named executive officers.

The Nominating, Governance & Compensation Committee continually reviews the compensation program for our named executive officers to ensure the program achieves the desired goals of aligning our executive compensation structure with our stockholders' interests and current market practices. We believe our executive compensation program achieves the following objectives:

- motivate our executives to achieve key operating, safety and financial performance goals that enhance long-term stockholder value;
- · reward outstanding performance in achieving these goals without subjecting us to excessive or unnecessary risk; and
- establish and maintain a competitive executive compensation program that enables us to attract, motivate and retain experienced and highly capable executives who will contribute to our long-term success.

We are asking our stockholders to indicate their support for our named executive officers' compensation as described in this proxy statement and ask that our stockholders approve the following non-binding resolution at the annual meeting:

"RESOLVED, that the stockholders of Forum Energy Technologies, Inc. (the "Company") approve, on a non-binding, advisory basis, the compensation of the Company's named executive officers, as disclosed pursuant to the compensation disclosure rules of the Securities and Exchange Commission, including the Compensation Discussion and Analysis, the compensation tables and the other narrative discussion in the proxy statement for the 2015 Annual Meeting of Stockholders of the Company."

As an advisory resolution, our stockholders' vote on this proposal is not binding on the board of directors or us. The board of directors could, if it concluded it was in our best interests to do so, choose not to follow or address the outcome of the advisory resolution. Decisions regarding the compensation and benefits of our named executive officers remain with our board of directors and the Nominating, Governance & Compensation Committee. We expect, however, that our Nominating, Governance & Compensation Committee will review the voting results on this proposal and give consideration to the outcome when making future decisions regarding compensation of our named executive officers.

Vote Required and Board Recommendation

Approval of the proposal requires the affirmative vote of at least a majority of the shares of our common stock present in person or by proxy at the meeting and entitled to vote. Your board of directors recommends a vote "FOR" the approval of the advisory resolution on executive compensation.

AUDIT COMMITTEE REPORT

The Audit Committee currently consists of Evelyn M. Angelle (Chairperson), Franklin Myers and John Schmitz. The Audit Committee's purpose is to assist the board of directors in overseeing (1) the integrity of our financial statements, (2) our compliance with legal and regulatory requirements, (3) the qualifications, independence and performance of our independent auditors and (4) the effectiveness and performance of our internal audit function. The Audit Committee is directly responsible for the appointment, compensation, retention and oversight of the work of any registered public accounting firm engaged for the purpose of preparing or issuing an audit report or performing other audit, review or attest services for us. The board of directors has determined that the members of the Audit Committee are independent under applicable provisions of the Exchange Act and NYSE listing standards.

Our management is responsible for preparing our financial statements, and the independent auditors are responsible for auditing those financial statements and the effectiveness of the Company's internal controls over financial reporting, and issuing a report thereon. Accordingly, the Audit Committee's responsibility is one of oversight. In this context, the Audit Committee discussed with PricewaterhouseCoopers LLP, our independent registered public accounting firm, the matters required to be discussed by Auditing Standard No. 16 issued by the Public Company Accounting Oversight Board. These communications and discussions are intended to assist the Audit Committee in overseeing the financial reporting and disclosure process. The Audit Committee also discussed with PricewaterhouseCoopers LLP required by applicable requirements of the Public Company Accounting Oversight Board regarding PricewaterhouseCoopers LLP's communications with the Audit Committee concerning independence. This discussion and disclosure informed the Audit Committee of the independence of PricewaterhouseCoopers LLP and assisted the Audit Committee in evaluating such independence. The Audit Committee also considered whether the provision of services by PricewaterhouseCoopers LLP not related to the audit of our financial statements and to the review of our interim financial statements is compatible with maintaining the independence of PricewaterhouseCoopers LLP. Finally, the Audit Committee reviewed and discussed our audited financial statements with our management, our internal auditors and PricewaterhouseCoopers LLP. Our management informed the Audit Committee that our audited financial statements had been prepared in accordance with accounting principles generally accepted in the United States.

Based on the review and discussions referred to above, and such other matters deemed relevant and appropriate by the Audit Committee, the Audit Committee recommended to the board of directors, and the board of directors has approved, that these audited financial statements be included in our Annual Report on Form 10-K for the year ended December 31, 2014.

Respectfully submitted,

Evelyn M. Angelle, *Chairperson* Franklin Myers John Schmitz

RATIFICATION OF APPOINTMENT OF INDEPENDENT REGISTERED PUBLIC ACCOUNTING FIRM

PricewaterhouseCoopers LLP has been appointed by the Audit Committee as the independent registered public accountant firm for us and our subsidiaries for the year ending December 31, 2014. This appointment is being presented to the stockholders for ratification. Representatives of PricewaterhouseCoopers LLP are expected to be present at the annual meeting and will be provided an opportunity to make statements if they desire to do so and to respond to appropriate questions from stockholders.

Vote Required and Board Recommendation

If a quorum is present at the annual meeting, the ratification of the appointment of PricewaterhouseCoopers LLP requires the affirmative vote of at least a majority of the votes cast on the matter. **Your board of directors recommends a vote "FOR" such ratification.**

If the stockholders fail to ratify the appointment of PricewaterhouseCoopers LLP as our independent registered public accounting firm, it is not anticipated that PricewaterhouseCoopers LLP will be replaced in 2015. Such lack of approval will, however, be considered by the Audit Committee in selecting our independent registered public accounting firm for 2016.

Fees Paid to Independent Registered Public Accounting Firm

The following table presents fees for professional audit services rendered by PricewaterhouseCoopers LLP for the audit of our annual financial statements for the years ended December 31, 2014 and 2013, respectively, and fees billed for other services rendered by PricewaterhouseCoopers LLP during those periods.

| | 2014 | 2013 |
|-----------------------------------|----------------|----------------|
| | (In thousands) | |
| Audit Fees (1) | \$3,512 | \$3,453 |
| Audit-Related Fees ⁽²⁾ | 51 | 120 |
| Tax Fees (3) | 128 | 85 |
| All Other Fees ⁽⁴⁾ | 2 | 2 |
| Total | <u>\$3,693</u> | <u>\$3,660</u> |

(1) Audit Fees consisted of fees for audit services, which related to the consolidated audit, quarterly reviews, registration statements, comfort letters, statutory and subsidiary audits and services normally provided by the independent registered public accountant in connection with statutory and regulatory filings.

(2) Audit-Related Fees consisted of fees for audit-related services, which primarily related to the acquisition of certain of our subsidiaries and our equity investment in a joint venture.

- (3) Tax Fees consisted of fees for tax services.
- (4) All Other Fees consisted of accounting research tool subscription fees.

The Audit Committee preapproves all audit, review or attest engagements and permissible non-audit services to be performed by our independent registered public accounting firm, subject to, and in compliance with, the *de minimis* exception for non-audit services described in applicable provisions of the Exchange Act and applicable SEC rules. All services provided by our independent public accounting firm in 2014 and 2013 were preapproved by the Audit Committee.

ADDITIONAL INFORMATION

Stockholder Proposals for the 2016 Annual Meeting

To be included in the proxy materials for the 2016 annual meeting of stockholders, stockholder proposals that are submitted for presentation at that annual meeting and are otherwise eligible for inclusion in the proxy statement must be received by us no later than December 4, 2015. Proxies granted in connection with that annual meeting may confer discretionary authority to vote on any stockholder proposal if notice of the proposal is not received by us in accordance with the advance notice requirements of our bylaws discussed below. It is suggested that proponents submit their proposals by certified mail, return receipt requested. No stockholder proposals have been received for inclusion in this proxy statement.

Our bylaws provide the manner in which stockholders may give notice of business and director nominations to be brought before an annual meeting. In order for an item to be properly brought before the meeting by a stockholder, the stockholder must be a holder of record at the time of the giving of notice and must be entitled to vote at the annual meeting. The item to be brought before the meeting must be a proper subject for stockholder action, and the stockholder must have given timely advance written notice of the item. For notice to be timely, it must be delivered to, or mailed and received at, our principal office at least 90 days but not more than 120 days prior to the first anniversary of the prior year's annual meeting date. Accordingly, for the 2016 annual meeting of stockholders, notice will have to be delivered or received by us no earlier than January 16, 2016 or later than February 15, 2016. If, however, the scheduled annual meeting date differs from such anniversary date by more than 30 days, then notice of an item to be brought before the annual meeting may be timely if it is delivered or received not earlier than the close of business on the 120th day and not later than the close of business on the later of the 90th day prior to the date of the annual meeting or, if less than 100 days' prior notice or public disclosure of the scheduled meeting date is given or made, the 10th day following the earlier of the day on which the notice of such meeting was mailed to stockholders or the day on which such public disclosure was made. The notice must set forth the information required by the provisions of our bylaws dealing with stockholder proposals and nominations of directors. All notices should be directed to James L. McCulloch, Secretary, Forum Energy Technologies, Inc., 920 Memorial City Way, Suite 1000, Houston, Texas 77024. Under current SEC rules, we are not required to include in our proxy statement any director nominated by a stockholder using this process. If we choose not to include such a nomi

Discretionary Voting of Proxies on Other Matters

Management does not intend to bring before the annual meeting any matters other than those disclosed in the notice of annual meeting of stockholders attached to this proxy statement, and it does not know of any business that persons other than management intend to present at the meeting. If any other matters are properly presented at the annual meeting for action, the persons named in the enclosed form of proxy and acting thereunder generally will have discretion to vote on those matters in accordance with their best judgment.

Annual Report on Form 10-K

Copies of our annual report on Form 10-K for the year ended December 31, 2014, as filed with the SEC, are available without charge to stockholders upon request to Mark S. Traylor, Vice President, Investor Relations and Planning, at the principal executive offices of Forum Energy Technologies, Inc., 920 Memorial City Way, Suite 1000, Houston, Texas 77024.

Householding

The SEC permits a single copy of the Notice to be sent to any household at which two or more stockholders reside if they appear to be members of the same family. This procedure, referred to as householding, reduces the volume of duplicate information stockholders receive and reduces mailing and printing expenses. A number of brokerage firms have instituted householding.

As a result, if you hold your shares through a broker and you reside at an address at which two or more stockholders reside, you will likely be receiving only one copy of the Notice unless any stockholder at that address has given the broker contrary instructions. If any such beneficial stockholder residing at such an address, however, wishes to receive a separate copy of the Notice in the future, or if any such beneficial stockholder that elected to continue to receive separate copies of the Notice wishes to receive a single copy of the Notice in the future, that stockholder should contact their broker or send a request to the corporate secretary at our principal executive offices, Forum Energy Technologies, Inc., 920 Memorial City Way, Suite 1000, Houston, Texas 77024, telephone number (281) 949-2500. We will promptly deliver, upon written or oral request to the corporate secretary, a separate copy of the Notice to a beneficial stockholder at a shared address to which a single copy of the Notice was delivered.

ANNUAL MEETING OF STOCKHOLDERS OF

FORUM ENERGY TECHNOLOGIES, INC.

May 15, 2015

GO GREEN

e-Consent makes it easy to go paperless. With e-Consent, you can quickly access your proxy material, statements and other eligible documents online, while reducing costs, clutter and paper waste. Enroll today via www.amstock.com to enjoy online access.

NOTICE OF INTERNET AVAILABILITY OF PROXY MATERIAL:

The Notice of Meeting, proxy statement and proxy card are available at http://www.astproxyportal.com/ast/17582/

Please sign, date and mail your proxy card in the envelope provided as soon as possible.

 $\hat{e}\,$ Please detach along perforated line and mail in the envelope provided. $\hat{e}\,$

20433000000000000000 5

| THE BOARD OF DIRECTORS RECOMMENDS A VOTE "FOR | " THE ELECTION OF DIRECTORS AND "FOR" PROPOSALS 2 AND 3. |
|----------------------------------------------------------------------------------------------------------------------------------------------------------------------------------------------------------------------------------------|------------------------------------------------------------------------------------------------------------------------------------------------------------------------------------------------------------------------------------------------------------------------------------------------------------------------------------------------------------------------------------------------------------------------------------------------------------------------------------------------------------------------------------------------------------------------------------------------------------------------------------------------------------------------------------------------------------------------------------------------------------------------------------------------------------------------------------------------------------------------------------------------------------------------------------------------------------------------------------------------------------------------------------------------------------------------------------------------------------------------------------------------------------------------------------------------------------------------------------------------------------------------------------------------------------------------------------------------------------------------------------------------------------------------------------------------------------------------------------------------------------------------------------------------------------------------------------------------------------------------------------------------------------------------------------------------------------------------------------------------------------------------------------------------------------------------------------------------------------------------------------------------------------------------------------------------------------------------------------------------------------------------------------------------------------------------------------------------------------------------------------------|
| PLEASE SIGN, DATE AND RETURN PROMPTLY IN THE ENCLOSED ENVE | ELOPE. PLEASE MARK YOUR VOTE IN BLUE OR BLACK INK AS SHOWN HERE 🛛 |
| 1. Election of Directors: | 2. Advisory resolution to approve executive compensation. |
| FOR ALL NOMINEES Michael McShane WITHHOLD AUTHORITY Terence M. O'Toole Louis A. Raspino John Schmitz FOR ALL EXCEPT John Schmitz | Ratification of the appointment of PricewaterhouseCoopers LLP as our independent registered public accounting firm in the provided set of the provided se |
| | In their discretion, the proxies are authorized to vote upon such other business as may properly come before the Annual Meeting. This proxy when properly executed will be voted as directed herein by the undersigned shareholder. If no direction is made, this proxy will be voted FOR ALL NOMINEES in Proposal 1 and FOR Proposal 2 and Proposal 3. |
| INSTRUCTIONS: "FOR ALL EXCEPT" and fill in the circle next to each nominee you wish to withhold, as shown here: 1 | |
| | |
| To change the address on your account, please check the box at right and indicate your new address in the address space above. Please note that changes to the registered name(s) on the account may not be submitted via this method. | |
| | Signature of Stockholder Stockholder Date: |

FORUM ENERGY TECHNOLOGIES, INC. Proxy for Annual Meeting of Stockholders on May 15, 2015 Solicited on Behalf of the Board of Directors

The undersigned hereby appoints C. Christopher Gaut and James L. McCulloch, and each of them, with full power of substitution and power to act alone, as proxies to vote all the shares of Common Stock which the undersigned would be entitled to vote if personally present and acting at the Annual Meeting of Stockholders of Forum Energy Technologies, Inc., to be held May 15, 2015, 8:00 a.m. Central Daylight Time, at 920 Memorial City Way, Suite 1000, Houston, Texas 77024, and at any adjournments or postponements thereof, as follows:

(Continued and to be signed on the reverse side.)

1.1

14475 📃